

Lane County

Tax Distribution Detail

For February 1-29, 2024

Funds Distributed on March 14, 2024





To all Lane County Taxing Districts:

Below is a summary, and detailed documents, showing the amount paid to your district either by LGIP deposit or by ACH on March 14, 2024 for taxes collected 02-01-24 through 02-29-24.

The summary sheets are in alphabetical order however you may notice we have combined information for those of you who collect for multiple districts.

To find your detailed Fund Revenue Distribution sheet(s), please do a search (**Ctrl+F**) for your specific identifying fund-code located to the left of your district name. If you need to search for multiple districts, utilize Adobe's prior screen navigation keyboard shortcut (**Alt + Left Arrow**) which acts as a browser "back" button.

These reports are also available on our website at https://lanecounty.org/cms/One.aspx?
portalId=3585881&pageId=4082568

If you have any questions please contact:

- Kozue Perrault at kozue.perrault@lanecountyor.gov
- Seth Tilton at seth.m.tilton@lanecountyor.gov

^{*}Please note: Since early 2017, Lane County has posted all tax distribution reports online. Please note that Lane County will no longer be providing year end summary reports. All distribution information will be available at our website anytime. Please contact us if you need any assistance navigating to our website or obtaining your districts detailed information.



Fund-Code 45-4114	<u>District Name</u> Alsea School District 7J	Tax Distribution 294.00	CG UR Taxes	<u>Total</u> 294.00
60-6004	Bailey Spencer Rural Fire Protection District	3,543.41		3,543.41
45-4052 47-4521	Bethel School District 52 Bethel School District 52 Bond	383,549.07 131,024.86		383,549.07 131,024.86
45-4090	Blachly School District	7,465.93		7,465.93
67-6705	Blue River Water District	438.21		438.21
50-5005	City of Coburg	18,909.48		18,909.48
50-5006	Coburg Urban Renewal	9,149.77		9,149.77
50-5010	City of Cottage Grove	115,262.03	0.08	115,262.11
50-5015 50-5160	City of Creswell Creswell Urban Renewal	24,258.45 2,518.58		24,258.45 2,518.58
50-5030 50-5031 50-5033	City of Eugene Eugene Urban Renewal Downtown Eugene Urban Renewal Riverfront	2,937,286.19 55,029.90 86,252.21		2,937,286.19 55,029.90 86,252.21
50-5035	City of Florence	62,690.03		62,690.03
50-5040	City of Junction City	73,058.86		73,058.86
50-5045	City of Lowell	4,018.42		4,018.42
50-5050	City of Oakridge	25,624.85		25,624.85
50-5055 50-5057 50-5056	City of Springfield Glenwood Urban Renewal Dist. Springfield Downtown UR	790,456.57 31,025.99 39,021.49		790,456.57 31,025.99 39,021.49
50-5060	City of Veneta	39,468.70		39,468.70
50-5065	City of Westfir	2,975.39		2,975.39
60-6008 62-6008	Coburg Rural Fire Protection District Coburg Rural Fire Protection District - BOND	16,153.68 0.50		16,153.68 0.50
45-4040	Creswell School District 40	113,075.23		113,075.23
67-6707	Creswell Water Control District	37.11		37.11
45-4066	Crow-Applegate-Lorane School District 66	42,947.95		42,947.95
05-0000	Lane Education Service District	174,571.99	0.00	174,571.99
45-4071	Lowell School District 71	35,881.78		35,881.78
45-4079	Marcola School District 79J	29,489.68		29,489.68
68-9010	Dearborn Island Water Control	0.10		0.10



Fund-Code 60-6020	<u>District Name</u> Dexter Rural Fire Protection District	<u>Tax Distribution</u> 10,785.71	CG UR Taxes	<u>Total</u> 10,785.71
74-0000	Dexter Sanitary Dist.	414.05		414.05
60-6028	Eugene Rural Fire Protection District	9,102.48		9,102.48
45-4004	Eugene School District 4J	3,014,608.52		3,014,608.52
69-6925	Fern Ridge Library District	16,797.23		16,797.23
45-4028	Fern Ridge School District 28J	158,236.21		158,236.21
68-6830	Fertile District Improvement	0.08		0.08
50-5043	Florence Urban Renewal	15,673.19		15,673.19
67-6710	Glenwood Water District	3,637.67		3,637.67
60-6048	Pleasant Hill - Goshen Rural Fire Protection District	22,834.65		22,834.65
45-4155 47-4111	Harrisburg School District 7 HARRISBURG SCHOOL DISTRICT	4,173.54 1,328.93		4,173.54 1,328.93
60-6034	Hazeldell Fire District	3,714.40		3,714.40
67-6715	Heceta Water District	0.47		0.47
60-6036	Junction City Rural Fire Protection District	34,155.71		34,155.71
45-4069	Junction City School District 69	175,472.68		175,472.68
68-6835 68-6836	Junction City Water Control District Junction City Water Control District-SPECIAL	7,124.89 867.43		7,124.89 867.43
60-6039	Lake Creek Rural Fire Protection District	2,877.20		2,877.20
48-4180	Lane Community College	749,335.73	0.01	749,335.74
24-1789 24-1900 290-1706 295-3626 36-1706 56-0000 56-0001 24-1000 24-1001 24-0000 24-0109	LANE COUNTY General Fund LANE COUNTY General Fund (Late file penalty) Lane County Local Option Lane County Parks Local Option Lane County General Obligation Bonds CAFR Interest Tier 1 CAFR Interest Tier 2 PREPAYMENTS REFUNDS & OVER/SHORT LC - REVENUE Lane County Misc Fees Lane Fire Authority	1,010,512.46 9,345.93 439,010.87 125,707.54 18.44 51,741.90 14,943.42 1,932.40 1,389,005.21 2,983.89 2,013.00 130,849.03	0.01	1,010,512.47 9,345.93 439,010.87 125,707.54 18.44 51,741.90 14,943.42 1,932.40 1,389,005.21 2,983.89 2,013.00 130,849.03
60-6030	Lane County Fire District #1	13.51		13.51
69-6950	Lane Library District	10,112.12		10,112.12



Fund-Code 45-4143 45-4165	<u>District Name</u> Lincoln County School District 143 Lincoln County School District 165	<u>Tax Distribution</u> 5,701.25 0.01	CG UR Taxes	Total 5,701.25 0.01
45-4170	Linn-Benton-Lincoln ESD	694.92		694.92
60-6042	Lorane Rural Fire Protection District	2,539.92		2,539.92
60-6044	Lowell Rural Fire Protection District	12,727.97		12,727.97
60-6060	Mapleton Fire Department	2,077.45		2,077.45
45-4032	Mapleton School District 32	20,475.21		20,475.21
67-6725	Marcola Water District	298.29		298.29
60-6072	McKenzie Fire & Rescue	35,531.09		35,531.09
67-6727	McKenzie Palisades Water Supply Corp	139.45		139.45
45-4068	McKenzie School District 68	40,041.39		40,041.39
60-6045	Mohawk Valley Rural Fire Protection District	18,681.43		18,681.43
60-6046	Monroe Rural Fire Protection District	679.94		679.94
45-4102	Monroe School District 1J	1,818.56		1,818.56
45-4076	Oakridge School District 76	36,992.94		36,992.94
55-0000 55-0001 55-0002 55-0003	Oregon Dept. of Forestry Oregon Dept. of Forestry Oregon Dept. of Forestry Oregon Dept. of Forestry	7,130.69 6,810.06 12,307.76 12,857.56		7,130.69 6,810.06 12,307.76 12,857.56
57-0000	Manufactured Structure Ombudsman Fee	971.15		971.15
242-5766	Lane County Ext Svc Local Option - OSU	22,330.06		22,330.06
45-4001	Pleasant Hill School District 1	99,766.11		99,766.11
75-0000	Port of Siuslaw	7,648.85		7,648.85
67-6735	Rainbow Water & Fire District	34,765.71		34,765.71
70-7010	River Road Park & Rec District	44,360.85		44,360.85
68-6845	River Road Water Control Subdistrict 1	4.33		4.33
67-6740	River Road Water District	23,142.77		23,142.77
60-6052	Santa Clara Rural Fire Protection District	24,430.00		24,430.00
67-6900	Shangri La Water District	1,242.63		1,242.63
69-6975	Siuslaw Public Library District	23,525.03		23,525.03
60-6056	Siuslaw Rural Fire Protection District	63,601.43		63,601.43



Fund-Code 45-4097	<u>District Name</u> Siuslaw School District 97J	Tax Distribution 206,169.82	CG UR Taxes	<u>Total</u> 206,169.82
60-6065 60-6064 60-6012	South Lane Co. Fire & Rescue South Lane Co. Fire Protection District South Lane Co. Fire & Rescue(Creswell RFPD)	73,169.72 0.14 0.12	0.01	73,169.73 0.14 0.12
45-4045	South Lane School District 45J	238,544.96	0.08	238,545.04
45-4019	Springfield School District 19	788,443.12		788,443.12
60-6068	Swisshome Deadwood Rural Fire Protection District	1,799.30		1,799.30
60-6075	Upper McKenzie Rural Fire Protection District	5,302.00		5,302.00
68-6885	Upper Willamette Soil and Water District	50,854.60		50,854.60
50-5061	Veneta Urban Renewal Agency	19,224.49		19,224.49
65-0000	Western Lane Ambulance District	37,023.96		37,023.96
60-6080	Willakenzie Rural Fire Protection District	13,488.55		13,488.55
70-7020	Willamalane Park & Rec District	255,726.79		255,726.79
60-6084	Zumwalt Rural Fire Protection District	7,350.10		7,350.10
Total		\$ 14,935,203.38	\$ 0.19	14,935,203.57

City of Cottage Grove Urban Renewal Distribution

Taxing District		Percent of Total	Amount istributed
Lane County	24-1789	7.7604103%	\$ 0.01
Lane County Bond	24-1709	0.9488338%	-
City of Cottage Grove	50-5010	37.6645500%	0.08
Lane Community College	48-4180	3.7800708%	0.01
LCC Bond	40-4100	1.5868848%	-
Lane ESD	05-0000	1.3628038%	-
South Lane School Dist.	45-4045	29.0218586%	0.06
South Lane SD Bond	40-4040	11.5642936%	0.02
South Lane RFPD	60-6065	6.3102943%	0.01
			\$ 0.19

Any amount collected for the Row River Urban Renewal that pertains to your district Has been added to the Fund Revenue Distribution for your LGP or Bank Deposit Total.



Fund Revenue Distribution For Period From 02-01-2024 To 02-29-2024 District Fund Year **Period Revenue** Account Description LANE COUNTY 24-1789 LANE COUNTY 24-1789-27101 Revenue 2023 \$992,298.81 2022 \$8,460.59 2021 \$3,116.60 2020 (\$175.31)2019 \$301.54 2018 \$69.27 2017 \$32.60 2016 \$19.13 2015 \$16.16 2014 \$1.60 2013 \$9.73 2012 \$42.20 2011 \$0.50 2010 \$16.45 2009 \$17.09 2008 \$0.59 2002 \$8.39 24-1789-27102 Interest Revenue 2023 \$2,125.55 2022 \$1,749.81 2021 \$1,692.68 2020 \$1,432.80 2019 \$125.94 2018 \$36.01 2017 \$20.50 2016 \$13.93 2015 \$13.78 2014 \$1.52 2013 \$9.94 2012 \$48.57 2011 \$0.63 2010 \$22.61 2009 \$24.50 2008 \$0.94 24-1789-27103 Refund Interest Revenue 2024 (\$1,043.19)**Fund Total:** \$1,010,512.46 24-1900 LATE FILING PENALTIES 24-1900-27101 Revenue 2023 \$9,170.82 2022 \$86.66 2021 \$27.10 2020 (\$1.75)2019 \$2.63 2018 \$0.55 2017 \$0.24 2016 \$0.14 2015 \$0.11 2013 \$0.06 2012 \$0.30 2010 \$0.14

Interest Revenue

24-1900-27102

2009

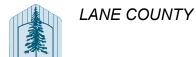
2002

2023

\$0.16

\$0.05

\$19.66



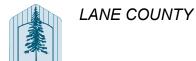
District	Fund	Account	Description	Year	Period Revenue
		24-1900-27102	Interest Revenue	2022	\$17.92
				2021	\$14.77
				2020	\$14.45
				2019	\$1.10
				2018	\$0.29
				2017	\$0.14
				2016	\$0.10
				2015	\$0.09
				2013	\$0.07
				2012	\$0.35
				2011	\$0.01
				2010	\$0.20
				2009	\$0.23
				2008	\$0.01
		24-1900-27103	Refund Interest Revenue	2024	(\$10.67)
				Fund Total:	\$9,345.93
	242-57	66015 LANE COUNTY EXT SV	C LOCAL OPTION		
		242-5766015-27101	Revenue	2023	\$21,951.97
				2022	\$187.09
				2021	\$68.79
				2020	(\$2.06)
				2019	\$3.57
				2018	\$0.82
				2017	\$0.39
				2016	\$0.22
		242-5766015-27102	Interest Revenue	2023	\$47.02
				2022	\$38.68
				2021	\$37.35
				2020	\$16.97
				2019	\$1.48
				2018	\$0.43
				2017	\$0.24
				2016	\$0.16
		242-5766015-27103	Refund Interest Revenue	2024	(\$23.06)
				Fund Total:	\$22,330.06
	290-17				
		290-1706-27101	Revenue	2023	\$431,198.16
				2022	\$3,674.63
				2021	\$1,351.22
				2020	(\$76.11)
				2019	\$130.81
				2018	\$28.13
				2017	\$9.78
				2016	\$5.73
				2015	\$6.97
				2014	\$0.69
				2013	\$4.13
		290-1706-27102	Interest Revenue	2023	\$923.63
				2022	\$759.97
				2021	\$733.87
				2020	\$621.93
				2019	\$54.64



OREGON			From 02-01-2024 To 02-29-2024		
District	Fund	Account	Description	Year	Period Revenue
		290-1706-27102	Interest Revenue	2018	\$14.61
				2017	\$6.15
				2016	\$4.18
				2015	\$5.94
				2014	\$0.65
		000 4700 07400	D (11 (15	2013	\$4.23
		290-1706-27103	Refund Interest Revenue	2024	(\$453.07)
	295-362	6200 LANE COUNTY DADICE	OCAL ORTION	Fund Total:	\$439,010.87
	295-362			2022	¢425 420 40
		295-3626290-27101	Revenue	2023	\$125,439.49
		295-3626290-27102	Interest Revenue	2023	\$268.70
		295-3626290-27103	Refund Interest Revenue	2024	(\$0.65)
	20 4700	LANE COUNTY BOND		Fund Total:	\$125,707.54
	36-1706		Povonuo	2014	60.40
		36-1706-27101	Revenue	2014	\$0.13
				2013	\$0.82
				2012	\$3.67
				2011	\$0.05
				2010	\$1.45
				2009	\$1.57
				2008	\$0.05
			_	2002	\$1.10
		36-1706-27102	Interest Revenue	2014	\$0.13
				2013	\$0.84
				2012	\$4.23
				2011	\$0.06
				2010	\$1.99
				2009	\$2.26
				2008	\$0.09
				Fund Total:	\$18.44
				District Total:	\$1,606,925.30
				Totals by Year: 2024	(\$1,530.64)
				2023	\$1,583,443.81
				2022	\$14,975.35
				2021	\$7,042.38
				2020	\$1,830.92
				2019	\$621.71
				2018	\$150.11
				2017	\$70.04
				2016	\$43.59
				2015	\$43.05
				2014	\$4.72
				2013	\$29.82
				2012	\$99.32
				2011	\$1.25
				2010	\$42.84
				2009	\$45.81
				2008	\$1.68
				2002	\$9.54



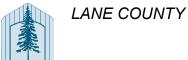
LANE COUNTY - MISCELLANEOUS REVENUE 01-9000 PREPAYMENTS 01-9000-27101-011 Prepay Suspense 2024 01-9000-27101-025 Prepay Farm Deferrals 2024 01-9000-27101-033 Prepay Clerical Error 2024 Fund Total: 1001 REFUNDS & OVER/SHORT Over and Short 2024	(\$56,272.92) \$31,248.54 \$26,956.78
01-9000-27101-011 Prepay Suspense 2024 01-9000-27101-025 Prepay Farm Deferrals 2024 01-9000-27101-033 Prepay Clerical Error 2024 Fund Total: 1001 REFUNDS & OVER/SHORT 01-0000-11002 Over and Short 2024	\$31,248.54
01-9000-27101-025 Prepay Farm Deferrals 2024 01-9000-27101-033 Prepay Clerical Error 2024 Fund Total: 1001 REFUNDS & OVER/SHORT 01-0000-11002 Over and Short 2024	\$31,248.54
01-9000-27101-033 Prepay Clerical Error 2024 Fund Total: 1001 REFUNDS & OVER/SHORT Over and Short 2024	
Fund Total: 1001 REFUNDS & OVER/SHORT 01-0000-11002 Over and Short 2024	\$26,956.78
1001 REFUNDS & OVER/SHORT 01-0000-11002 Over and Short 2024	
01-0000-11002 Over and Short 2024	\$1,932.40
	\$97.17
01-0000-27105 Refund 2024	\$1,388,908.04
Fund Total:	\$1,389,005.21
24-0000 LC - REVENUE	
24-0000-27101 Revenue 2022	\$380.00
2021	\$160.00
2020	\$100.00
2019	\$850.28
2018	\$40.00
2017	\$20.00
2016	\$20.69
2015	\$19.39
2014	\$0.92
2012	\$20.00
24-2710450-46652 Warrant Recording Fee Revenue 2022	\$608.01
2021	\$256.00
2020	\$160.00
2019	\$96.00
2018	\$64.00
2017	\$32.00
2016	\$33.09
2015	\$31.02
2014	\$1.46
2012	\$32.00
24-2710460-46652 HCSD Recording Fee Revenue 2016	\$21.72
2015	\$20.35
2014	\$0.96
2012	\$16.00
Fund Total:	\$2,983.89
24-0109 LC - MISC FEES	
24-0109-43350-020 Late Filing Fees 2024	(\$160.00)
24-0109-43370-040 Foreclosure Fee 2019	\$100.00
24-0109-44450-020 Public Information(PTM) 2024	\$228.00
24-0109-46684-020 AT Application Fee 2024	\$900.00
24-0109-48985-040 Bank Return Item Fee 2023	\$910.00
2022	\$35.00
Fund Total:	\$2,013.00



District Fund Account Description Year **Period Revenue District Total:** \$1,395,934.50 2024 \$1,391,905.61 Totals by Year: 2023 \$910.00 2022 \$1,023.01 2021 \$416.00 2020 \$260.00 2019 \$1,046.28 2018 \$104.00 2017 \$52.00 2016 \$75.50 2015 \$70.76 2014 \$3.34

2012

\$68.00



Run: 3/7/2024 9:18:08 AM

District	Fund	Account	Description	Year	Period Revenue
STATE (OF OREG	GON			
	56-0000	CAFR INTEREST TIER 1			
		56-0000-27102	Interest Revenue	2023	\$15,362.25
				2022	\$12,434.95
				2021	\$11,755.64
				2020	\$10,078.83
				2019	\$826.32
				2018	\$247.94
				2017	\$138.48
				2016	\$94.11
				2015	\$92.75
				2014	\$10.52
				2013	\$67.20
				2012	\$310.08
				2011	\$4.14
				2010	\$148.31
				2009	\$164.02
				2008	\$6.36
				Fund Total:	\$51,741.90
	56-000				
		56-0001-27102	Interest Revenue	2023	\$4,393.38
				2022	\$3,572.63
				2021	\$3,452.16
				2020	\$2,899.75
				2019	\$240.33
				2018	\$72.94
				2017	\$40.78
				2016	\$27.88
				2015	\$27.30
				2014	\$3.03
				2013	\$19.96
				2012	\$95.69
				2011	\$1.24
				2010	\$45.17
				2009	\$49.35
				2008	\$1.83
				Fund Total:	\$14,943.42



District Fund Account Description Year **Period Revenue District Total:** \$66,685.32 2023 Totals by Year: \$19,755.63 2022 \$16,007.58 2021 \$15,207.80 2020 \$12,978.58 2019 \$1,066.65 2018 \$320.88 2017 \$179.26 2016 \$121.99 2015 \$120.05 2014 \$13.55 2013 \$87.16 2012 \$405.77 2011 \$5.38

2010

2009

2008

\$193.48

\$213.37

\$8.19



District	Fund	Account	Description	Year	Period Revenue
CITY OF	COBUR	G			
	50-5005	CITY OF COBURG			
		50-5005-27101	Revenue	2023	\$18,623.03
				2022	\$157.42
				2021	\$58.37
				2020	(\$3.30)
				2019	\$5.49
				2018	\$1.17
				2017	\$0.52
				2016	\$0.31
				2015	\$0.25
				2014	\$0.03
				2013	\$0.13
				2012	\$0.65
				2011	\$0.01
				2010	\$0.26
				2009	\$0.27
				2008	\$0.01
				2002	\$0.14
		50-5005-27102	Interest Revenue	2023	\$24.54
				2022	\$20.09
				2021	\$19.58
				2020	\$16.58
				2019	\$1.47
				2018	\$0.37
				2017	\$0.20
				2016	\$0.14
				2015	\$0.13
				2013	\$0.08
				2012	\$0.46
				2011	\$0.01
				2010	\$0.23
				2009	\$0.24
				2008	\$0.01
		50-5005-27103	Refund Interest Revenue	2024	(\$19.41)
				Fund Total:	\$18,909.48



District Fund Period Revenue Account Description Year \$18,909.48 **District Total:** 2024 (\$19.41) Totals by Year: 2023 \$18,647.57 2022 \$177.51 2021 \$77.95 2020 \$13.28 2019 \$6.96 2018 \$1.54 2017 \$0.72 2016 \$0.45 2015 \$0.38 2014 \$0.03 2013 \$0.21 2012 \$1.11 2011 \$0.02 2010 \$0.49

2009

2008

2002

\$0.51

\$0.02

\$0.14



District	Fund	Account	Description	Year	Period Revenue
CITY OF	COTTA	GE GROVE			
	50-5010	CITY OF COTTAGE GROVE			
		50-5010-27101	Revenue	2023	\$113,502.57
				2022	\$966.72
				2021	\$356.12
				2020	(\$19.87)
				2019	\$33.99
				2018	\$7.80
				2017	\$3.66
				2016	\$2.17
				2015	\$1.83
				2014	\$0.17
				2013	\$1.10
				2012	\$4.83
				2011	\$0.06
				2010	\$1.93
				2009	\$1.97
				2008	\$0.07
				2002	\$0.87
		50-5010-27102	Interest Revenue	2023	\$149.44
				2022	\$123.36
				2021	\$119.41
				2020	\$100.41
				2019	\$9.08
				2018	\$2.50
				2017	\$1.42
				2016	\$0.97
				2015	\$0.96
				2014	\$0.10
				2013	\$0.70
				2012	\$3.41
				2011	\$0.05
				2010	\$1.63
				2009	\$1.74
				2008	\$0.06
		50-5010-27103	Refund Interest Revenue	2024	(\$119.20)
				Fund Total:	\$115,262.03



District Fund Period Revenue Account Description Year \$115,262.03 **District Total:** 2024 (\$119.20) Totals by Year: 2023 \$113,652.01 2022 \$1,090.08 2021 \$475.53 2020 \$80.54 2019 \$43.07 2018 \$10.30 2017 \$5.08 2016 \$3.14 2015 \$2.79 2014 \$0.27 2013 \$1.80 2012 \$8.24

2011

2010

2009

2008

2002

\$0.11

\$3.56

\$3.71

\$0.13

\$0.87



District	Fund	Account	Description	Year	Period Revenue
CITY OF	CRESW	ELL			
	50-5015	CITY OF CRESWELL			
		50-5015-27101	Revenue	2023	\$23,886.67
				2022	\$203.76
				2021	\$75.49
				2020	(\$4.28)
				2019	\$7.41
				2018	\$1.67
				2017	\$0.78
				2016	\$0.46
				2015	\$0.39
				2014	\$0.03
				2013	\$0.23
				2012	\$1.01
				2011	\$0.01
				2010	\$0.38
				2009	\$0.39
				2008	\$0.01
				2002	\$0.13
		50-5015-27102	Interest Revenue	2023	\$31.42
				2022	\$26.00
				2021	\$25.28
				2020	\$21.54
				2019	\$1.97
				2018	\$0.53
				2017	\$0.30
				2016	\$0.20
				2015	\$0.21
				2014	\$0.03
				2013	\$0.15
				2012	\$0.72
				2011	\$0.01
				2010	\$0.32
				2009	\$0.34
				2008	\$0.01
		50-5015-27103	Refund Interest Revenue	2024	(\$25.12)
				Fund Total:	\$24,258.45



District Fund Period Revenue Account Description Year \$24,258.45 **District Total:** 2024 (\$25.12) Totals by Year: 2023 \$23,918.09 2022 \$229.76 2021 \$100.77 2020 \$17.26 2019 \$9.38 2018 \$2.20 2017 \$1.08 2016 \$0.66 2015 \$0.60 2014 \$0.06

2013

2012

2011

2010

2009

2008

2002

\$0.38

\$1.73

\$0.02

\$0.70

\$0.73

\$0.02

\$0.13



District	Fund	Account	Description	Year	Period Revenue
CITY OF	EUGEN	E			
	50-5030	CITY OF EUGENE			
		50-5030-27101	Revenue	2023	\$2,892,328.83
				2022	\$24,537.65
				2021	\$9,176.95
				2020	(\$516.57)
				2019	\$886.22
				2018	\$205.37
				2017	\$94.32
				2016	\$55.69
				2015	\$46.76
				2014	\$4.69
				2013	\$28.26
				2012	\$121.32
				2011	\$1.49
				2010	\$49.07
				2009	\$51.75
				2008	\$1.75
				2002	\$24.52
		50-5030-27102	Interest Revenue	2023	\$3,808.35
				2022	\$3,131.14
				2021	\$3,076.92
				2020	\$2,613.78
				2019	\$237.00
				2018	\$65.52
				2017	\$36.43
				2016	\$24.86
				2015	\$24.45
				2014	\$2.67
				2013	\$17.59
				2012	\$85.74
				2011	\$1.11
				2010	\$41.35
				2009	\$45.59
				2008	\$1.63
		50-5030-27103	Refund Interest Revenue	2024	(\$3,026.01)
				Fund Total:	\$2,937,286.19



District Fund Account Description Year **Period Revenue** \$2,937,286.19 **District Total:** 2024 (\$3,026.01) Totals by Year: 2023 \$2,896,137.18 2022 \$27,668.79 2021 \$12,253.87 2020 \$2,097.21 2019 \$1,123.22 2018 \$270.89 2017 \$130.75 2016 \$80.55 2015 \$71.21 2014 \$7.36 2013 \$45.85 2012 \$207.06 2011 \$2.60

2010

2009

2008

2002

\$90.42

\$97.34

\$3.38

\$24.52



District	Fund	Account	Description	Year	Period Revenue
CITY OF	FLORE	NCE			
	50-503	CITY OF FLORENCE			
		50-5035-27101	Revenue	2023	\$61,711.13
				2022	\$528.15
				2021	\$203.31
				2020	(\$11.50)
				2019	\$19.76
				2018	\$4.53
				2017	\$2.15
				2016	\$1.28
				2015	\$1.09
				2014	\$0.11
				2013	\$0.73
				2012	\$2.80
				2011	\$0.03
				2010	\$1.26
				2009	\$1.29
				2008	\$0.04
				2002	\$0.62
		50-5035-27102	Interest Revenue	2023	\$81.28
				2022	\$67.39
				2021	\$68.18
				2020	\$58.04
				2019	\$5.29
				2018	\$1.44
				2017	\$0.83
				2016	\$0.57
				2015	\$0.58
				2014	\$0.07
				2013	\$0.45
				2012	\$1.98
				2011	\$0.03
				2010	\$1.07
				2009	\$1.14
				2008	\$0.05
		50-5035-27103	Refund Interest Revenue	2024	(\$65.14)
				Fund Total:	\$62,690.03



District Fund Period Revenue Account Description Year \$62,690.03 **District Total:** 2024 (\$65.14) Totals by Year: 2023 \$61,792.41 2022 \$595.54 2021 \$271.49 2020 \$46.54 2019 \$25.05 2018 \$5.97 2017 \$2.98 2016 \$1.85 2015 \$1.67 2014 \$0.18 2013 \$1.18 2012 \$4.78 2011 \$0.06 2010 \$2.33

2009

2008

2002

\$2.43

\$0.09

\$0.62



District	Fund	Account	Description	Year	Period Revenue
CITY OF	JUNCTI	ON CITY			
	50-5040	CITY OF JUNCTION CITY			
		50-5040-27101	Revenue	2023	\$72,023.06
				2022	\$562.83
				2021	\$211.51
				2020	(\$11.47)
				2019	\$19.92
				2018	\$4.43
				2017	\$2.03
				2016	\$1.19
				2015	\$1.00
				2014	\$0.10
				2013	\$0.59
				2012	\$2.56
				2011	\$0.03
				2010	\$0.97
				2009	\$0.99
				2008	\$0.03
				2002	\$0.45
		50-5040-27102	Interest Revenue	2023	\$94.86
				2022	\$71.82
				2021	\$70.92
				2020	\$57.90
				2019	\$5.34
				2018	\$1.41
				2017	\$0.79
				2016	\$0.53
				2015	\$0.52
				2014	\$0.06
				2013	\$0.37
				2012	\$1.82
				2011	\$0.02
				2010	\$0.82
				2009	\$0.87
				2008	\$0.03
		50-5040-27103	Refund Interest Revenue	2024	(\$69.44)
				Fund Total:	\$73,058.86



District Fund Period Revenue Account Description Year \$73,058.86 **District Total:** 2024 (\$69.44) Totals by Year: 2023 \$72,117.92 2022 \$634.65 2021 \$282.43 2020 \$46.43 2019 \$25.26 2018 \$5.84 2017 \$2.82 2016 \$1.72 2015 \$1.52 2014 \$0.16 2013 \$0.96 2012 \$4.38 2011 \$0.05 2010 \$1.79

2009

2008

2002

\$1.86

\$0.06

\$0.45



Fund Revenue Distribution For Period

From 02-01-2024 To 02-29-2024

District	Fund	Account	Description		Year	Period Revenue
CITY OF	LOWELI					
	50-5045	CITY OF LOWELL				
		50-5045-27101	Revenue		2023	\$3,959.17
					2022	\$32.52
					2021	\$12.33
					2020	(\$0.64)
					2019	\$1.06
					2018	\$0.24
					2017	\$0.11
					2016	\$0.06
					2015	\$0.05
					2013	\$0.04
					2012	\$0.15
					2010	\$0.06
					2009	\$0.06
					2002	\$0.02
		50-5045-27102	Interest Revenue		2023	\$5.21
					2022	\$4.14
					2021	\$4.13
					2020	\$3.06
					2019	\$0.26
					2018	\$0.07
					2017	\$0.04
					2016	\$0.04
					2015	\$0.03
					2013	\$0.02
					2012	\$0.10
					2010	\$0.05
		E0 E04E 07400	Defined Interest Devenue		2009	\$0.05
		50-5045-27103	Refund Interest Revenue		2024	(\$4.01)
				Fund	d Total:	\$4,018.42
				Distric	t Total:	\$4,018.42
				Totals by Year:	2024	(\$4.01)
				-	2023	\$3,964.38
					2022	\$36.66
					2021	\$16.46
					2020	\$2.42
					2019	\$1.32
					2018	\$0.31
					2017	\$0.15
					2016	\$0.10
					2015	\$0.08
					2013	\$0.06
					2012	\$0.25
					2012	\$0.11
					2009	\$0.11
					2009	\$0.02
					2002	φυ.υ2



District	Fund	Account	Description	Year	Period Revenue
CITY OF	OAKRIE	OGE			
	50-5050	CITY OF OAKRIDGE			
		50-5050-27101	Revenue	2023	\$25,229.84
				2022	\$217.60
				2021	\$79.40
				2020	(\$4.45)
				2019	\$7.70
				2018	\$1.75
				2017	\$0.82
				2016	\$0.48
				2015	\$0.41
				2014	\$0.04
				2013	\$0.26
				2012	\$1.19
				2011	\$0.01
				2010	\$0.48
				2009	\$0.49
				2008	\$0.02
				2002	\$0.25
		50-5050-27102	Interest Revenue	2023	\$33.24
				2022	\$27.79
				2021	\$26.64
				2020	\$22.43
				2019	\$2.04
				2018	\$0.56
				2017	\$0.32
				2016	\$0.22
				2015	\$0.22
				2014	\$0.03
				2013	\$0.17
				2012	\$0.85
				2011	\$0.01
				2010	\$0.41
				2009	\$0.44
				2008	\$0.02
		50-5050-27103	Refund Interest Revenue	2024	(\$26.83)
				Fund Total:	\$25,624.85



District Fund Period Revenue Account Description Year \$25,624.85 **District Total:** 2024 (\$26.83) Totals by Year: 2023 \$25,263.08 2022 \$245.39 2021 \$106.04 2020 \$17.98 2019 \$9.74 2018 \$2.31 2017 \$1.14 2016 \$0.70 2015 \$0.63 2014 \$0.07

2013

2012

2011

2010

2009

2008

2002

\$0.43

\$2.04

\$0.02

\$0.89

\$0.93

\$0.04

\$0.25



District	Fund	Account	Description	Year	Period Revenue
CITY OF	SPRING	FIELD			
	50-5055	CITY OF SPRINGFIELD			
		50-5055-27101	Revenue	2023	\$778,298.90
				2022	\$6,701.38
				2021	\$2,444.60
				2020	(\$137.89)
				2019	\$242.63
				2018	\$52.31
				2017	\$24.28
				2016	\$14.55
				2015	\$12.26
				2014	\$1.30
				2013	\$7.86
				2012	\$33.99
				2011	\$0.40
				2010	\$13.19
				2009	\$13.82
				2008	\$0.48
				2002	\$4.72
		50-5055-27102	Interest Revenue	2023	\$1,024.80
				2022	\$855.13
				2021	\$819.72
				2020	\$696.53
				2019	\$64.88
				2018	\$16.70
				2017	\$9.39
				2016	\$6.53
				2015	\$6.42
				2014	\$0.76
				2013	\$4.95
				2012	\$24.06
				2011	\$0.31
				2010	\$11.15
				2009	\$12.18
				2008	\$0.45
		50-5055-27103	Refund Interest Revenue	2024	(\$826.17)
				Fund Total:	\$790,456.57



District Fund Period Revenue Account Description Year \$790,456.57 **District Total:** 2024 (\$826.17) Totals by Year: 2023 \$779,323.70 2022 \$7,556.51 2021 \$3,264.32 2020 \$558.64 2019 \$307.51 2018 \$69.01 2017 \$33.67 2016 \$21.08 2015 \$18.68 2014 \$2.06 2013 \$12.81

2012

2011

2010

2009

2008

2002

\$58.05

\$0.71

\$24.34

\$26.00

\$0.93

\$4.72



District	Fund	Account	Description	Year	Period Revenue
CITY OF	VENETA				
	50-5060	CITY OF VENETA			
		50-5060-27101	Revenue	2023	\$38,866.71
				2022	\$328.95
				2021	\$123.36
				2020	(\$6.77)
				2019	\$11.61
				2018	\$2.66
				2017	\$1.27
				2016	\$0.74
				2015	\$0.62
				2014	\$0.06
				2013	\$0.37
				2012	\$1.69
				2011	\$0.02
				2010	\$0.65
				2009	\$0.63
				2008	\$0.02
				2002	\$0.21
		50-5060-27102	Interest Revenue	2023	\$51.18
				2022	\$41.95
				2021	\$41.38
				2020	\$34.22
				2019	\$3.11
				2018	\$0.85
				2017	\$0.50
				2016	\$0.34
				2015	\$0.32
				2014	\$0.03
				2013	\$0.23
				2012	\$1.19
				2011	\$0.02
				2010	\$0.56
				2009	\$0.56
				2008	\$0.02
		50-5060-27103	Refund Interest Revenue	2024	(\$40.56)
				Fund Total:	\$39,468.70



District Fund Period Revenue Account Description Year \$39,468.70 **District Total:** 2024 (\$40.56) Totals by Year: 2023 \$38,917.89 2022 \$370.90 2021 \$164.74 2020 \$27.45 2019 \$14.72 2018 \$3.51 2017 \$1.77 2016 \$1.08 2015 \$0.94 2014 \$0.09 2013 \$0.60

2012

2011

2010

2009

2008

2002

\$2.88

\$0.04

\$1.21

\$1.19

\$0.04

\$0.21



District	Fund	Account	Description		Year	Period Revenue
CITY OF	WESTFI	R				
	50-5065	CITY OF WESTFIR				
		50-5065-27101	Revenue		2023	\$2,928.87
					2022	\$25.68
					2021	\$9.40
					2020	(\$0.58)
					2019	\$0.92
					2018	\$0.20
					2017	\$0.10
					2016	\$0.06
					2015	\$0.05
					2013	\$0.02
					2012	\$0.12
					2010 2009	\$0.05 \$0.05
					2009	\$0.03
		50-5065-27102	Interest Revenue		2002	\$3.84
		30-3003-27 102	interest Nevenue		2023	\$3.28
					2021	\$3.16
					2020	\$2.70
					2019	\$0.24
					2018	\$0.06
					2017	\$0.04
					2016	\$0.04
					2015	\$0.03
					2013	\$0.02
					2012	\$0.09
					2010	\$0.05
					2009	\$0.05
		50-5065-27103	Refund Interest Revenue		2024	(\$3.18)
				Fund	l Total:	\$2,975.39
				District	t Total:	\$2,975.39
				Totals by Year:	2024	(\$3.18)
					2023	\$2,932.71
					2022	\$28.96
					2021	\$12.56
					2020	\$2.12
					2019	\$1.16
					2018	\$0.26
					2017	\$0.14
					2016	\$0.10
					2015	\$0.08
					2013	\$0.04
					2012	\$0.21
					2010	\$0.10
					2009	\$0.10
					2002	\$0.03



District	Fund	Account	Description		Year	Period Revenue
BAILEY	SPENCE	R RURAL FIRE PROTECTION DIS			_	
	60-6004	BAILEY SPENCER RFPD				
		60-6004-27101	Revenue		2023	\$3,492.45
					2022	\$27.81
					2021	\$10.29
					2020	(\$0.62)
					2019	\$1.02
					2018	\$0.23
					2017	\$0.11
					2016	\$0.06
					2015	\$0.05
					2013	\$0.04
					2012	\$0.13
					2010	\$0.05
					2009	\$0.05
					2002	\$0.03
		60-6004-27102	Interest Revenue		2023	\$4.57
					2022	\$3.55
					2021	\$3.45
					2020	\$2.93
					2019	\$0.26
					2018	\$0.07
					2017	\$0.04
					2016	\$0.04
					2015	\$0.03
					2013	\$0.02
					2012	\$0.09
					2010	\$0.05
					2009	\$0.05
		60-6004-27103	Refund Interest Revenue		2024	(\$3.44)
				Fund	l Total:	\$3,543.41
				Distric	t Total:	\$3,543.41
				Totals by Year:	2024	(\$3.44)
					2023	\$3,497.02
					2022	\$31.36
					2021	\$13.74
					2020	\$2.31
					2019	\$1.28
					2018	\$0.30
					2017	\$0.15
					2016	\$0.10
					2015	\$0.08
					2013	\$0.06 \$0.06
					2012	\$0.22
					2010	\$0.10
					2009	\$0.10
					2002	\$0.03



District	Fund	Account	Description	Year	Period Revenue
COBURG	G RURAL	FIRE PROTECTION DISTRICT			
	60-6008	COBURG RFPD			
	60-6008-27101	60-6008-27101	Revenue	2023	\$15,908.08
				2022	\$135.08
				2021	\$50.17
				2020	(\$2.82)
				2019	\$4.76
				2018	\$1.04
				2017	\$0.41
				2016	\$0.25
				2015	\$0.20
				2014	\$0.03
				2013	\$0.12
				2012	\$0.53
				2011	\$0.01
				2010	\$0.21
				2009	\$0.21
				2008	\$0.01
				2002	\$0.11
		60-6008-27102	Interest Revenue	2023	\$20.93
				2022	\$17.25
				2021	\$16.81
				2020	\$14.18
				2019	\$1.28
				2018	\$0.33
				2017	\$0.16
				2016	\$0.10
				2015	\$0.10
				2013	\$0.07
				2012	\$0.36
				2010	\$0.18
			B 6 11 1 1 B	2009	\$0.19
		60-6008-27103	Refund Interest Revenue	2024	(\$16.66)
	60 6000	COBURG RFPD - BOND		Fund Total:	\$16,153.68
	62-6008		Davisania	2047	ΦO OF
		62-6008-27101	Revenue	2017	\$0.05
				2016	\$0.04
				2015	\$0.02
				2013 2012	\$0.01 \$0.09
				2012	\$0.09 \$0.04
				2010	\$0.04 \$0.05
		62-6008-27102	Interest Revenue	2017	\$0.03 \$0.02
		02-0006-27 102	interest Revenue	2016	\$0.02 \$0.01
				2015	\$0.01
				2013	\$0.01
				2013	\$0.01 \$0.07
				2012	\$0.07 \$0.04
				2010	\$0.04 \$0.04
				Fund Total:	\$0.50



District Fund Period Revenue Account Description Year \$16,154.18 **District Total:** 2024 Totals by Year: (\$16.66) 2023 \$15,929.01 2022 \$152.33 2021 \$66.98 2020 \$11.36 2019 \$6.04 2018 \$1.37 2017 \$0.64 2016 \$0.40 2015 \$0.33 2014 \$0.03 2013 \$0.21 2012 \$1.05 2011 \$0.01 2010 \$0.47

2009

2008

2002

\$0.49

\$0.01



District Fund Account	Description	Year	Period Revenue
CRESWELL RURAL FIRE PROTECTION DISTRICT 60-6012 CRESWELL RFPD			
60-6012-27101	Revenue	2002	\$0.12
		Fund Total:	\$0.12
		District Total:	\$0.12
		Totals by Year: 2002	\$0.12



District	Fund	Account	Description	Year	Period Revenue
DEXTER	R RURAL	FIRE PROTECTION DISTRICT			
	60-602	0 DEXTER RFPD			
		60-6020-27101	Revenue	2023	\$10,632.76
				2022	\$90.84
				2021	\$26.50
				2020	(\$1.50)
				2019	\$2.54
				2018	\$0.58
				2017	\$0.29
				2016	\$0.16
				2015	\$0.14
				2014	\$0.01
				2013	\$0.07
				2012	\$0.35
				2011	\$0.01
				2010	\$0.18
				2009	\$0.18
				2008	\$0.01
				2002	\$0.05
		60-6020-27102	Interest Revenue	2023	\$14.02
				2022	\$11.59
				2021	\$8.89
				2020	\$7.53
				2019	\$0.66
				2018	\$0.18
				2017	\$0.11
				2016	\$0.07
				2015	\$0.07
				2013	\$0.05
				2012	\$0.25
				2010	\$0.15
				2009	\$0.16
		60-6020-27103	Refund Interest Revenue	2024	(\$11.19)
				Fund Total:	\$10,785.71



District Fund Period Revenue Account Description Year \$10,785.71 **District Total:** 2024 (\$11.19) Totals by Year: 2023 \$10,646.78 2022 \$102.43 2021 \$35.39 2020 \$6.03 2019 \$3.20 2018 \$0.76 2017 \$0.40 2016 \$0.23 2015 \$0.21 2014 \$0.01 2013 \$0.12 2012 \$0.60 2011 \$0.01 2010 \$0.33

2009

2008

2002

\$0.34

\$0.01



District	Fund	Account	Description	Ye	ar	Period Revenue
EUGENE		FIRE PROTECTION DISTRICT 1				
	60-6028					
		60-6028-27101	Revenue	202		\$8,963.62
				202		\$76.37
				202		\$28.11
				202		(\$1.65)
				20		\$2.75
				20		\$0.63
				20		\$0.30
				20		\$0.16
				20		\$0.14
				20		\$0.01
				20		\$0.07
				20		\$0.29
				20		\$0.11
				200		\$0.12
		00 0000 07400		200		\$0.07
		60-6028-27102	Interest Revenue	202		\$11.79
				202		\$9.74
				202		\$9.46
				202		\$8.15
				20		\$0.74
				20		\$0.20
				20		\$0.11
				20		\$0.09
				20 ⁻ 20 ⁻		\$0.07 \$0.05
				20 ⁻		\$0.05 \$0.21
				20 ⁻		\$0.21 \$0.08
				200		\$0.08 \$0.11
		60-6028-27103	Refund Interest Revenue	200		(\$9.42)
		00-0020-27 103	Neiulia iliterest Neverlue			
				Fund To		\$9,102.48
				District To		\$9,102.48
				Totals by Year: 202		(\$9.42)
				202		\$8,975.41
				202		\$86.11
				202		\$37.57
				202	20	\$6.50
				20	19	\$3.49
				20	18	\$0.83
				20	17	\$0.41
				20	16	\$0.25
				20		\$0.21
				20		\$0.01
				20		\$0.12
				20		\$0.50
				20		\$0.19
				200		\$0.23
				200		\$0.07
				200	<i></i>	ΨΟ.01



District	Fund	Account	Description	Year	Period Revenue
GOSHE	N RURAL	FIRE PROTECTION DISTRICT			
	60-6032	2 GOSHEN RFPD			
		60-6032-27101	Revenue	2023	\$12,880.29
				2022	\$108.75
				2021	\$39.60
				2020	(\$2.20)
				2019	\$4.82
				2018	\$1.11
				2017	\$0.52
				2016	\$0.31
				2015	\$0.26
				2014	\$0.03
				2013	\$0.15
				2012	\$0.69
				2011	\$0.01
				2010	\$0.20
				2009	\$0.21
				2008	\$0.01
				2002	\$0.11
		60-6032-27102	Interest Revenue	2023	\$16.96
				2022	\$13.88
				2021	\$13.27
				2020	\$11.25
				2019	\$1.29
				2018	\$0.35
				2017	\$0.20
				2016	\$0.14
				2015	\$0.14
				2014	\$0.01
				2013	\$0.11
				2012	\$0.50
				2010	\$0.18
				2009	\$0.19
		60-6032-27103	Refund Interest Revenue	2024	(\$13.41)
				Fund Total:	\$13,079.93



District Fund Period Revenue Account Description Year \$13,079.93 **District Total:** 2024 (\$13.41) Totals by Year: 2023 \$12,897.25 2022 \$122.63 2021 \$52.87 2020 \$9.05 2019 \$6.11 2018 \$1.46 2017 \$0.72 2016 \$0.45 2015 \$0.40 2014 \$0.04 2013 \$0.26 2012 \$1.19 2011 \$0.01 2010 \$0.38

2009

2008

2002

\$0.40

\$0.01



District	Fund	Account	Description	Year	Period Revenue
HAZELD		RAL FIRE PROTECTION DISTRICT			
	60-6034	HAZELDELL RFPD			
		60-6034-27101	Revenue	2023	\$3,656.94
				2022	\$31.35
				2021	\$11.83
				2020	(\$0.68)
				2019	\$1.14
				2018	\$0.27
				2017	\$0.12
				2016	\$0.06
				2015	\$0.06
				2013	\$0.04
				2012	\$0.16
				2010	\$0.06
				2009	\$0.06
		60-6034-27102	Interest Revenue	2023	\$4.79
				2022	\$4.00
				2021	\$3.98
				2020	\$3.35
				2019	\$0.29
				2018	\$0.09
				2017	\$0.04
				2016	\$0.04
				2015	\$0.03
				2013	\$0.02
				2012	\$0.11
				2010	\$0.06
				2009	\$0.06
		60-6034-27103	Refund Interest Revenue	2024	(\$3.87)
				Fund Total:	\$3,714.40
				District Total:	\$3,714.40
				Totals by Year: 2024	(\$3.87)
				2023	\$3,661.73
				2022	\$35.35
				2021	\$15.81
				2020	\$2.67
				2019	\$1.43
				2018	\$0.36
				2017	\$0.16
				2016	\$0.10
				2015	\$0.09
				2013	\$0.06
				2012	\$0.27
				2012	\$0.12
				2010	\$0.12 \$0.12
				2009	φυ.12



District	Fund	Account	Description	Year	Period Revenue
JUNCTI	ON CITY	RURAL FIRE PROTECTION DIST			
	60-603	JUNCTION CITY RFPD			
		60-6036-27101	Revenue	2023	\$33,655.29
				2022	\$273.04
				2021	\$101.53
				2020	(\$5.60)
				2019	\$9.68
				2018	\$2.18
				2017	\$1.01
				2016	\$0.58
				2015	\$0.51
				2014	\$0.06
				2013	\$0.37
				2012	\$1.68
				2011	\$0.01
				2010	\$0.44
				2009	\$0.47
				2008	\$0.02
				2002	\$0.16
		60-6036-27102	Interest Revenue	2023	\$44.30
				2022	\$34.84
				2021	\$34.04
				2020	\$28.29
				2019	\$2.61
				2018	\$0.69
				2017	\$0.39
				2016	\$0.26
				2015	\$0.26
				2014	\$0.03
				2013	\$0.24
				2012	\$1.18
				2011	\$0.01
				2010	\$0.38
				2009	\$0.42
				2008	\$0.02
		60-6036-27103	Refund Interest Revenue	2024	(\$33.68)
				Fund Total:	\$34,155.71



District Fund Period Revenue Account Description Year \$34,155.71 **District Total:** 2024 (\$33.68) Totals by Year: 2023 \$33,699.59 2022 \$307.88 2021 \$135.57 2020 \$22.69 2019 \$12.29 2018 \$2.87 2017 \$1.40 2016 \$0.84 2015 \$0.77 2014 \$0.09 2013 \$0.61 2012 \$2.86

2011

2010

2009

2008

2002

\$0.02

\$0.82

\$0.89

\$0.04



District	Fund	Account	Description		Year	Period Revenue
LAKE CI	REEK RU	RAL FIRE PROTECTION DIST				
	60-6039	LAKE CREEK RFPD				
		60-6039-27101	Revenue		2023	\$2,833.71
					2022	\$23.90
					2021	\$8.80
					2020	(\$0.53)
					2019	\$0.85
					2018	\$0.19
					2017	\$0.09
					2016	\$0.05
					2015	\$0.04
					2013	\$0.02
					2012	\$0.12
					2010	\$0.05
					2009	\$0.05
					2002	\$0.03
		60-6039-27102	Interest Revenue		2023	\$3.74
					2022	\$3.04
					2021	\$2.98
					2020	\$2.47
					2019	\$0.22
					2018	\$0.06
					2017	\$0.03
					2016	\$0.04
					2015	\$0.02
					2013	\$0.01
					2012	\$0.09
					2010	\$0.04
					2009	\$0.04
		60-6039-27103	Refund Interest Revenue		2024	(\$2.95)
				Fund	d Total:	\$2,877.20
				Distric	t Total:	\$2,877.20
				Totals by Year:	2024	(\$2.95)
					2023	\$2,837.45
					2022	\$26.94
					2021	\$11.78
					2020	\$1.94
					2019	\$1.07
					2018	\$0.25
					2017	\$0.12
					2017	\$0.12 \$0.09
						\$0.09 \$0.06
					2015	
					2013	\$0.03
					2012	\$0.21
					2010	\$0.09
					2009	\$0.09
					2002	\$0.03



District	Fund	Account	Description	Year	Period Revenue
LANE FI					
	60-6030	LANE COUNTY FIRE DISTRICT #1			
		60-6030-27101	Revenue	2016	\$1.22
				2015	\$1.03
				2014	\$0.10
				2013	\$0.62
				2012	\$2.63
				2011	\$0.03
				2010	\$1.03
				2009	\$1.06
				2008	\$0.04
				2002	\$0.50
		60-6030-27102	Interest Revenue	2016	\$0.54
				2015	\$0.54
				2014	\$0.06
				2013	\$0.38
				2012	\$1.87
				2011	\$0.02
				2010	\$0.88
				2009	\$0.93
				2008	\$0.03
				Fund Total:	\$13.51
	60-6040	LANE FIRE AUTHORITY			
		60-6040-27101	Revenue	2023	\$128,689.33
				2022	\$1,102.75
				2021	\$619.69
				2020	(\$19.32)
				2019	\$33.34
				2018	\$7.68
				2017	\$3.65
				2016	\$0.90
				2015	\$0.75
				2014	\$0.07
				2013	\$0.43
				2012	\$1.80
				2011	\$0.02
				2010	\$0.71
				2009	\$0.75
				2008	\$0.02
				2002	\$0.37
		60-6040-27102	Interest Revenue	2023	\$169.46
				2022	\$140.68
				2021	\$117.77
				2020	\$97.52
				2019	\$8.89
				2018	\$2.46
				2017	\$1.41
				2016	\$0.40
				2015	\$0.39
				2014	\$0.04
				2013	\$0.26
				2012	\$1.29
				2011	\$0.02



Fund Revenue Distribution For Period

COUNTY OREGON			From 02-01-2024 To 02-29-2024			
District	Fund	Account	Description		Year	Period Revenue
		60-6040-27102	Interest Revenue		2010	\$0.61
					2009	\$0.66
					2008	\$0.03
		60-6040-27103	Refund Interest Revenue		2024	(\$135.80)
				Fund	d Total:	\$130,849.03
				Distric	t Total:	\$130,862.54
				Totals by Year:	2024	(\$135.80)
					2023	\$128,858.79
					2022	\$1,243.43
					2021	\$737.46
					2020	\$78.20
					2019	\$42.23
					2018	\$10.14
					2017	\$5.06
					2016	\$3.06
					2015	\$2.71
					2014	\$0.27
					2013	\$1.69
					2012	\$7.59
					2011	\$0.09
					2010	\$3.23
					2009	\$3.40

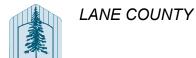
2008

2002

\$0.12



District	Fund	Account	Description		Year	Period Revenue
LORANE		FIRE PROTECTION DISTRICT				_
	60-6042	LORANE RFPD				
		60-6042-27101	Revenue		2023	\$2,501.41
					2022	\$21.12
					2021	\$7.77
					2020	(\$0.44)
					2019	\$0.75
					2018	\$0.17
					2017	\$0.08
					2016	\$0.05
					2015	\$0.04
					2013	\$0.02
					2012	\$0.12
					2010	\$0.05
					2009	\$0.06
		00 0040 07400	Interest Devenue		2002	\$0.04
		60-6042-27102	Interest Revenue		2023 2022	\$3.27
					2022	\$2.68
					2021	\$2.60 \$2.20
					2020	\$2.20 \$0.19
					2018	\$0.05
					2017	\$0.03
					2016	\$0.03
					2015	\$0.02
					2013	\$0.02
					2012	\$0.09
					2010	\$0.05
					2009	\$0.05
		60-6042-27103	Refund Interest Revenue		2024	(\$2.59)
				Fund	Total:	\$2,539.92
				District	Total:	\$2,539.92
				Totals by Year:	2024	(\$2.59)
					2023	\$2,504.68
					2022	\$23.80
					2021	\$10.37
					2020	\$1.76
					2019	\$0.94
					2018	\$0.22
					2017	\$0.11
					2016	\$0.08
					2015	\$0.06
					2013	\$0.03
					2012	\$0.21
					2010	\$0.10
					2009	\$0.11
					2002	\$0.04
					-002	Ψ0.04



District	Fund	Account	Description	Year	Period Revenue
LOWEL	L RURAL	FIRE PROTECTION DISTRICT			
	60-604	4 LOWELL RFPD			
		60-6044-27101	Revenue	2023	\$12,541.67
				2022	\$102.03
				2021	\$37.88
				2020	(\$2.05)
				2019	\$3.48
				2018	\$0.79
				2017	\$0.38
				2016	\$0.21
				2015	\$0.19
				2014	\$0.03
				2013	\$0.12
				2012	\$0.50
				2011	\$0.01
				2010	\$0.20
				2009	\$0.22
				2008	\$0.01
				2002	\$0.12
		60-6044-27102	Interest Revenue	2023	\$16.54
				2022	\$13.01
				2021	\$12.69
				2020	\$10.25
				2019	\$0.93
				2018	\$0.26
				2017	\$0.14
				2016	\$0.10
				2015	\$0.09
				2013	\$0.06
				2012	\$0.34
				2010	\$0.18
				2009	\$0.19
		60-6044-27103	Refund Interest Revenue	2024	(\$12.60)
				Fund Total:	\$12,727.97



District Fund Period Revenue Account Description Year \$12,727.97 **District Total:** 2024 (\$12.60) Totals by Year: 2023 \$12,558.21 2022 \$115.04 2021 \$50.57 2020 \$8.20 2019 \$4.41 2018 \$1.05 2017 \$0.52 2016 \$0.31 2015 \$0.28 2014 \$0.03 2013 \$0.18 2012 \$0.84 2011 \$0.01 2010 \$0.38 2009 \$0.41

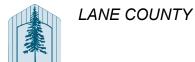
2008

2002

\$0.01



District	Fund	Account	Description		Year	Period Revenue
MAPLET	TON FIRE	DEPARTMENT				
	60-6060	MAPLETON FIRE DISTRICT				
		60-6060-27101	Revenue		2023	\$2,045.24
					2022	\$17.57
					2021	\$6.43
					2020	(\$0.38)
					2019	\$0.63
					2018	\$0.15
					2017	\$0.11
					2016	\$0.06
					2015	\$0.05
					2013	\$0.02
					2012	\$0.14
					2010	\$0.06
					2009	\$0.06
					2002	\$0.02
		60-6060-27102	Interest Revenue		2023	\$2.67
					2022	\$2.24
					2021	\$2.17
					2020	\$1.85
					2019	\$0.17
					2018	\$0.04
					2017	\$0.04
					2016	\$0.04
					2015	\$0.03
					2013 2012	\$0.02 \$0.09
					2012	\$0.09 \$0.05
					2010	\$0.05 \$0.05
		60-6060-27103	Refund Interest Revenue		2009	(\$2.17)
		00-0000-27103	Refulld Interest Revenue		_	
				Fund	d Total:	\$2,077.45
				Distric	t Total:	\$2,077.45
				Totals by Year:	2024	(\$2.17)
					2023	\$2,047.91
					2022	\$19.81
					2021	\$8.60
					2020	\$1.47
					2019	\$0.80
					2018	\$0.19
					2017	\$0.15
					2016	\$0.10
					2015	\$0.08
					2013	\$0.04
					2012	\$0.23
					2010	\$0.11
					2009	\$0.11
					2002	\$0.02
				I		Ψ0.02



District	Fund	Account	Description	Year	Period Revenue
MCKEN	ZIE RUR	AL FIRE PROTECTION DISTRICT			
	60-6072	2 MCKENZIE RFPD			
		60-6072-27101	Revenue	2023	\$35,004.93
				2022	\$284.88
				2021	\$106.07
				2020	(\$6.59)
				2019	\$10.46
				2018	\$2.42
				2017	\$1.15
				2016	\$0.68
				2015	\$0.58
				2014	\$0.06
				2013	\$0.34
				2012	\$1.49
				2011	\$0.02
				2010	\$0.58
				2009	\$0.66
				2008	\$0.02
				2002	\$0.34
		60-6072-27102	Interest Revenue	2023	\$46.09
				2022	\$36.34
				2021	\$35.58
				2020	\$33.10
				2019	\$2.81
				2018	\$0.77
				2017	\$0.44
				2016	\$0.30
				2015	\$0.30
				2014	\$0.03
				2013	\$0.21
				2012	\$1.06
				2011	\$0.01
				2010	\$0.49
				2009	\$0.58
				2008	\$0.02
		60-6072-27103	Refund Interest Revenue	2024	(\$35.13)
				Fund Total:	\$35,531.09



District Fund Period Revenue Account Description Year \$35,531.09 **District Total:** 2024 (\$35.13) Totals by Year: 2023 \$35,051.02 2022 \$321.22 2021 \$141.65 2020 \$26.51 2019 \$13.27 2018 \$3.19 2017 \$1.59 2016 \$0.98 2015 \$0.88 2014 \$0.09 2013 \$0.55 2012 \$2.55 2011 \$0.03 2010 \$1.07 2009 \$1.24

2008

2002

\$0.04



District	Fund	Account	Description	Year	Period Revenue
MOHAW	/K VALLE	EY RURAL FIRE PROTECTION DIST			
	60-604	MOHAWK VALLEY RFPD			
		60-6045-27101	Revenue	2023	\$18,393.21
				2022	\$158.72
				2021	\$58.68
				2020	(\$3.27)
				2019	\$5.67
				2018	\$1.29
				2017	\$0.50
				2016	\$0.30
				2015	\$0.24
				2014	\$0.03
				2013	\$0.14
				2012	\$0.64
				2011	\$0.01
				2010	\$0.25
				2009	\$0.25
				2008	\$0.01
				2002	\$0.17
		60-6045-27102	Interest Revenue	2023	\$24.21
				2022	\$20.25
				2021	\$19.67
				2020	\$16.64
				2019	\$1.51
				2018	\$0.42
				2017	\$0.20
				2016	\$0.14
				2015	\$0.13
				2014	\$0.01
				2013	\$0.08
				2012	\$0.46
				2011	\$0.01
				2010	\$0.20
				2009	\$0.22
				2008	\$0.01
		60-6045-27103	Refund Interest Revenue	2024	(\$19.57)
				Fund Total:	\$18,681.43



District Fund Period Revenue Account Description Year \$18,681.43 **District Total:** 2024 (\$19.57) Totals by Year: 2023 \$18,417.42 2022 \$178.97 2021 \$78.35 2020 \$13.37 2019 \$7.18 2018 \$1.71 2017 \$0.70 2016 \$0.44 2015 \$0.37 2014 \$0.04 2013 \$0.22 2012 \$1.10 2011 \$0.02 2010 \$0.45

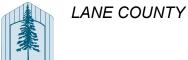
2009

2008

2002

\$0.47

\$0.02



Run: 3/7/2024 9:18:08 AM

District	Fund	Account	Description		Year	Period Revenue
MONRO	E RURAL	FIRE PROTECTION DISTRICT 5J				_
	60-6046	MONROE RFPD				
		60-6046-27101	Revenue		2023	\$669.52
					2022	\$5.72
					2021	\$2.11
					2020	(\$0.12)
					2019	\$0.20
					2018	\$0.05
					2017	\$0.03
					2016	\$0.01
					2015	\$0.01
					2013	\$0.01
					2012	\$0.03
					2010	\$0.01
					2009	\$0.01
					2002	\$0.01
		60-6046-27102	Interest Revenue		2023	\$0.88
					2022	\$0.73
					2021	\$0.72
					2020	\$0.59
					2019	\$0.05
					2018	\$0.02
					2017	\$0.01
					2015	\$0.01
					2012	\$0.02
					2010	\$0.01
					2009	\$0.01
		60-6046-27103	Refund Interest Revenue		2024	(\$0.71)
				Fund	d Total:	\$679.94
				Distric	t Total:	\$679.94
				Totals by Year:	2024	(\$0.71)
					2023	\$670.40
					2022	\$6.45
					2021	\$2.83
					2020	\$0.47
					2019	\$0.25
					2018	\$0.07
					2017	\$0.04
					2017	\$0.04
					2015	\$0.01
					2013	\$0.01
					2012	\$0.05
					2010	\$0.02
					2009	\$0.02
					2002	\$0.01



District	Fund	Account	Description	Year	Period Revenue
OREGO	N DEPT.	OF FORESTRY			
	55-0000	OREGON DEPT. OF FORESTRY			
		55-0000-27101	Revenue	2023	\$7,033.96
				2022	\$50.34
				2021	\$20.67
				2020	(\$1.16)
				2019	\$1.96
				2018	\$0.47
				2017	\$0.17
				2016	\$0.10
				2015	\$0.08
				2013	\$0.06
				2012	\$0.27
				2010	\$0.10
				2009	\$0.11
				2002	\$0.05
		55-0000-27102	Interest Revenue	2023	\$9.24
				2022	\$6.42
				2021	\$6.96
				2020	\$5.88
				2019	\$0.52
				2018	\$0.15
				2017	\$0.07
				2016	\$0.05
				2015	\$0.04
				2013	\$0.04
				2012	\$0.19
				2010	\$0.08
				2009	\$0.09
		55-0000-27103	Refund Interest Revenue	2024	(\$6.22)
				Fund Total:	\$7,130.69
	55-0001	OREGON DEPT. OF FORESTRY			
		55-0001-27101	Revenue	2023	\$6,702.64
				2022	\$57.78
				2021	\$22.29
				2020	(\$1.37)
				2019	\$2.40
				2018	\$0.57
				2017	\$0.19
				2016	\$0.11
				2015	\$0.09
				2013	\$0.06
				2012	\$0.27
				2010	\$0.11
				2009	\$0.12
				2008	\$0.01
				2002	\$0.05
		55-0001-27102	Interest Revenue	2023	\$8.79
				2022	\$7.33
				2021	\$7.49
				2020	\$6.83
				2019	\$0.62
				2018	\$0.18



istrict	Fund	Account	Description	Year	Period Revenue
		55-0001-27102	Interest Revenue	2017	\$0.08
				2016	\$0.05
				2015	\$0.05
				2013	\$0.04
				2012	\$0.20
				2010	\$0.10
				2009	\$0.10
		55-0001-27103	Refund Interest Revenue	2024	(\$7.12)
				Fund Total:	\$6,810.06
	55-0002	OREGON DEPT. OF FORESTRY			
		55-0002-27101	Revenue	2023	\$12,132.18
				2022	\$96.03
				2021	\$35.39
				2020	(\$1.89)
				2019	\$3.35
				2018	\$0.69
				2017	\$0.37
				2016	\$0.21
				2015	\$0.18
				2014	\$0.03
				2013	\$0.12
				2012	\$0.49
				2011	\$0.01
				2010	\$0.18
				2009	\$0.20
				2008	\$0.01
				2008	\$0.11
		EE 0002 27402	Interest Devenue		
		55-0002-27102	Interest Revenue	2023	\$15.99
				2022	\$12.25
				2021	\$11.87
				2020	\$9.64
				2019	\$0.91
				2018	\$0.22
				2017	\$0.14
				2016	\$0.10
				2015	\$0.09
				2013	\$0.07
				2012	\$0.33
				2010	\$0.15
				2009	\$0.18
		55-0002-27103	Refund Interest Revenue	2024	(\$11.84)
				Fund Total:	\$12,307.76
	55-0003		_		
		55-0003-27101	Revenue	2023	\$12,652.80
				2022	\$110.47
				2021	\$42.46
				2020	(\$2.46)
				2019	\$4.34
				2018	\$0.91
				2017	\$0.45
				2016	\$0.27



District Fu	nd Account	Description	Year	Period Revenue
	55-0003-27101	Revenue	2014	\$0.03
			2013	\$0.14
			2012	\$0.63
			2011	\$0.01
			2010	\$0.25
			2009	\$0.26
			2008	\$0.01
			2002	\$0.12
	55-0003-27102	Interest Revenue	2023	\$16.67
			2022	\$14.07
			2021	\$14.22
			2020	\$12.43
			2019	\$1.17
			2018	\$0.29
			2017 2016	\$0.17
			2015	\$0.12 \$0.12
			2015	\$0.12 \$0.01
			2013	\$0.08
			2012	\$0.45
			2012	\$0.45 \$0.01
			2010	\$0.21
			2009	\$0.23
			2008	\$0.23
	55-0003-27103	Refund Interest Revenue	2024	(\$13.62)
			Fund Total:	\$12,857.56
			District Total:	\$39,106.07
			Totals by Year: 2024	(\$38.80)
			2023	\$38,572.27
			2022	\$354.69
			2021	\$161.35
			2020	\$27.90
			2019	\$15.27
			2018	\$3.48
			2017	\$1.64
			2016	\$1.01
			2015	\$0.88
			2014	\$0.07
			2013	\$0.61
			2012	\$2.83
			2011	\$0.03
			2010	\$1.18
			2009	\$1.18
			2009	\$0.04
			2008	\$0.33
			2002	Φ0.33



District	Fund	Account	Description	Year	Period Revenue
PLEASA	ANT HILL	RURAL FIRE PROTECTION DIST			
	60-604	8 PLEASANT HILL RFPD			
		60-6048-27101	Revenue	2023	\$9,607.98
				2022	\$80.72
				2021	\$29.52
				2020	(\$1.67)
				2019	\$2.81
				2018	\$0.64
				2017	\$0.32
				2016	\$0.19
				2015	\$0.15
				2014	\$0.01
				2013	\$0.08
				2012	\$0.39
				2010	\$0.15
				2009	\$0.15
				2008	\$0.01
				2002	\$0.08
		60-6048-27102	Interest Revenue	2023	\$12.64
				2022	\$10.32
				2021	\$9.93
				2020	\$8.40
				2019	\$0.76
				2018	\$0.20
				2017	\$0.12
				2016	\$0.09
				2015	\$0.08
				2013	\$0.06
				2012	\$0.28
				2010	\$0.13
				2009	\$0.13
		60-6048-27103	Refund Interest Revenue	2024	(\$9.95)
				Fund Total:	\$9,754.72



District Fund Period Revenue Account Description Year \$9,754.72 **District Total:** 2024 (\$9.95) Totals by Year: 2023 \$9,620.62 2022 \$91.04 2021 \$39.45 2020 \$6.73 2019 \$3.57 2018 \$0.84 2017 \$0.44 2016 \$0.28 2015 \$0.23 2014 \$0.01 2013 \$0.14 2012 \$0.67 2010 \$0.28 2009 \$0.28

2008

2002

\$0.01



District	Fund	Account	Description	Year	Period Revenue
SANTA	CLARA F	RURAL FIRE PROTECTION DIST			
	60-6052	2 SANTA CLARA RFPD			
		60-6052-27101	Revenue	2023	\$24,052.41
				2022	\$206.18
				2021	\$76.72
				2020	(\$4.36)
				2019	\$7.53
				2018	\$1.74
				2017	\$0.82
				2016	\$0.48
				2015	\$0.41
				2014	\$0.03
				2013	\$0.27
				2012	\$1.18
				2011	\$0.01
				2010	\$0.47
				2009	\$0.48
				2008	\$0.01
				2002	\$0.17
		60-6052-27102	Interest Revenue	2023	\$31.64
				2022	\$26.34
				2021	\$25.73
				2020	\$21.99
				2019	\$1.99
				2018	\$0.56
				2017	\$0.32
				2016	\$0.22
				2015	\$0.22
				2014	\$0.01
				2013	\$0.18
				2012	\$0.85
				2011	\$0.01
				2010	\$0.39
				2009	\$0.42
				2008	\$0.01
		60-6052-27103	Refund Interest Revenue	2024	(\$25.43)
				Fund Total:	\$24,430.00



District Fund Period Revenue Account Description Year \$24,430.00 **District Total:** 2024 (\$25.43) Totals by Year: 2023 \$24,084.05 2022 \$232.52 2021 \$102.45 2020 \$17.63 2019 \$9.52 2018 \$2.30 2017 \$1.14 2016 \$0.70 2015 \$0.63 2014 \$0.04 2013 \$0.45

2012

2011

2010

2009

2008

2002

\$2.03

\$0.02

\$0.86

\$0.90

\$0.02



District	Fund	Account	Description	Year	Period Revenue
SIUSLA	W VALLE	Y FIRE & RESCUE			
	60-6056	S SIUSLAW VALLEY FIRE & RESCUE			
		60-6056-27101	Revenue	2023	\$62,637.57
				2022	\$531.23
				2021	\$198.08
				2020	(\$11.05)
				2019	\$19.05
				2018	\$3.22
				2017	\$1.51
				2016	\$0.89
				2015	\$0.76
				2014	\$0.07
				2013	\$0.38
				2012	\$1.58
				2011	\$0.02
				2010	\$0.50
				2009	\$0.50
				2008	\$0.02
				2002	\$0.25
		60-6056-27102	Interest Revenue	2023	\$82.46
				2022	\$67.78
				2021	\$66.42
				2020	\$55.89
				2019	\$5.11
				2018	\$1.03
				2017	\$0.59
				2016	\$0.40
				2015	\$0.40
				2014	\$0.04
				2013	\$0.24
				2012	\$1.11
				2011	\$0.01
				2010	\$0.42
				2009	\$0.44
				2008	\$0.02
		60-6056-27103	Refund Interest Revenue	2024	(\$65.51)
				Fund Total:	\$63,601.43



District Fund Period Revenue Account Description Year \$63,601.43 **District Total:** 2024 (\$65.51) Totals by Year: 2023 \$62,720.03 2022 \$599.01 2021 \$264.50 2020 \$44.84 2019 \$24.16 2018 \$4.25 2017 \$2.10 2016 \$1.29 2015 \$1.16 2014 \$0.11 2013 \$0.62 2012 \$2.69 2011 \$0.03 2010 \$0.92

2009

2008

2002

\$0.94

\$0.04



District	Fund	Account	Description	Year	Period Revenue
SOUTH	LANE CO	OUNTY FIRE & RESCUE			
	60-606	5 SOUTH LANE COUNTY FIRE	& RESCUE		
		60-6065-27101	Revenue	2023	\$72,040.52
				2022	\$613.50
				2021	\$225.60
				2020	(\$14.94)
				2019	\$25.58
				2018	\$5.96
				2017	\$2.83
				2016	\$1.66
				2015	\$1.16
				2014	\$0.10
				2013	\$0.69
				2012	\$2.10
				2011	\$0.03
				2010	\$0.82
				2009	\$0.84
				2008	\$0.03
		60-6065-27102	Interest Revenue	2023	\$94.88
				2022	\$78.28
				2021	\$75.65
				2020	\$75.41
				2019	\$6.85
				2018	\$1.90
				2017	\$1.09
				2016	\$0.74
				2015	\$0.61
				2014	\$0.07
				2013	\$0.43
				2012	\$1.48
				2011	\$0.02
				2010	\$0.69
				2009	\$0.74
				2008	\$0.03
		60-6065-27103	Refund Interest Revenue	2024	(\$75.63)
				Fund Total:	\$73,169.72



District Fund Period Revenue Account Description Year \$73,169.72 **District Total:** 2024 (\$75.63) Totals by Year: 2023 \$72,135.40 2022 \$691.78 2021 \$301.25 2020 \$60.47 2019 \$32.43 2018 \$7.86 2017 \$3.92 2016 \$2.40 2015 \$1.77 2014 \$0.17 2013 \$1.12 2012 \$3.58 2011 \$0.05 2010 \$1.51

2009

2008

\$1.58



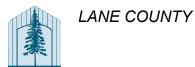
District	Fund	Account	Description	Year	Period Revenue
SOUTH	ERN LAN	E COUNTY FIRE PROTECTION DIS			
	60-6064	SOUTHERN LANE COUNTY FIRE PRO	OTECTION DISTRICT		
		60-6064-27101	Revenue	2002	\$0.14
				Fund Total:	\$0.14
				District Total:	\$0.14
				Totals by Year: 2002	\$0.14



Fund Revenue Distribution For Period From 02-01-2024 To 02-29-2024

District	Fund	Account	Description		Year	Period Revenue
SWISSH	OME DE	ADWOOD RURAL FIRE PROTECTION				
	60-6068	S SWISSHOME DEADWOOD RFPD				
		60-6068-27101	Revenue		2023	\$1,771.86
					2022	\$15.24
					2021	\$5.55
					2020	(\$0.34)
					2019	\$0.52
					2018	\$0.10
					2017	\$0.04
					2016	\$0.04
					2015	\$0.02
					2013	\$0.01
					2012	\$0.06
					2010	\$0.02
					2009	\$0.03
		00 0000 07400			2002	\$0.01
		60-6068-27102	Interest Revenue		2023	\$2.33
					2022	\$1.96 \$1.86
					2021 2020	\$1.86 \$1.59
					2020	\$0.13
					2018	\$0.13
					2017	\$0.03
					2016	\$0.01
					2015	\$0.01
					2013	\$0.01
					2012	\$0.04
					2010	\$0.02
					2009	\$0.02
		60-6068-27103	Refund Interest Revenue		2024	(\$1.88)
				Fund	Total:	\$1,799.30
				District	Total:	\$1,799.30
				Totals by Year:	2024	(\$1.88)
				-	2023	\$1,774.19
					2022	\$17.20
					2021	\$7.41
					2020	\$1.25
					2019	\$0.65
					2018	\$0.13
					2017	\$0.05
					2016	\$0.05
					2015	\$0.03
					2013	\$0.02
					2012	\$0.10
					2012	\$0.04
					2009	\$0.04
					2009	\$0.03 \$0.01
					2002	φυ.υ Ι

Page 1



District	Fund	Account	Description		Year	Period Revenue
UPPER MCKENZIE RURAL FIRE PROTECTION DIS						
	60-6075	UPPER MCKENZIE RFPD				
		60-6075-27101	Revenue		2023	\$5,224.46
					2022	\$42.05
					2021	\$15.38
					2020	(\$0.99)
					2019	\$1.68
					2018	\$0.39
					2017	\$0.19
					2016	\$0.11
					2015	\$0.09
					2013	\$0.06
					2012	\$0.18
					2010	\$0.06
					2009	\$0.06
		00 0075 07400	Internal December		2002	\$0.03
		60-6075-27102	Interest Revenue		2023	\$6.84
					2022	\$5.34
					2021 2020	\$5.15 \$5.12
					2020	\$0.43
					2019	\$0.43 \$0.13
					2017	\$0.08
					2016	\$0.05
					2015	\$0.05
					2013	\$0.04
					2012	\$0.12
					2010	\$0.05
					2009	\$0.05
		60-6075-27103	Refund Interest Revenue		2024	(\$5.20)
		30 3070 27.000		F		
					Total:	\$5,302.00
				District	Total:	\$5,302.00
				Totals by Year:	2024	(\$5.20)
					2023	\$5,231.30
					2022	\$47.39
					2021	\$20.53
					2020	\$4.13
					2019	\$2.11
					2018	\$0.52
					2017	\$0.27
					2016	\$0.16
					2015	\$0.14
					2013	\$0.10
					2012	\$0.30
					2010	\$0.11
					2009	\$0.11
					2002	\$0.03
			ı		•	7



District	Fund	Account	Description	Year	Period Revenue
WILLAK	ENZIE R	URAL FIRE PROTECTION DIST			
	60-6080	WILLAKENZIE RFPD			
		60-6080-27101	Revenue	2023	\$13,284.78
				2022	\$111.25
				2021	\$40.88
				2020	(\$2.33)
				2019	\$4.10
				2018	\$0.94
				2017	\$0.45
				2016	\$0.27
				2015	\$0.22
				2014	\$0.03
				2013	\$0.14
				2012	\$0.63
				2011	\$0.01
				2010	\$0.25
				2009	\$0.26
				2008	\$0.01
				2002	\$0.13
		60-6080-27102	Interest Revenue	2023	\$17.55
				2022	\$14.19
				2021	\$13.69
				2020	\$12.00
				2019	\$1.11
				2018	\$0.30
				2017	\$0.17
				2016	\$0.11
				2015	\$0.12
				2014	\$0.01
				2013	\$0.08
				2012	\$0.46
				2011	\$0.01
				2010	\$0.21
				2009	\$0.23
				2008	\$0.01
		60-6080-27103	Refund Interest Revenue	2024	(\$13.72)
				Fund Total:	\$13,488.55



District Fund Period Revenue Account Description Year \$13,488.55 **District Total:** 2024 (\$13.72) Totals by Year: 2023 \$13,302.33 2022 \$125.44 2021 \$54.57 2020 \$9.67 2019 \$5.21 2018 \$1.24 2017 \$0.62 2016 \$0.38 2015 \$0.34 2014 \$0.04 2013 \$0.22 2012 \$1.09 2011 \$0.02 2010 \$0.46

2009

2008

2002

\$0.49

\$0.02



District	Fund	Account	Description		Year	Period Revenue
ZUMWA	LT RURA	L FIRE PROTECTION DISTRICT				
	60-6084	ZUMWALT RFPD				
		60-6084-27101	Revenue		2023	\$7,236.32
					2022	\$62.06
					2021	\$23.43
					2020	(\$1.30)
					2019	\$2.25
					2018	\$0.52
					2017	\$0.26
					2016	\$0.15
					2015	\$0.12
					2013	\$0.07
					2012	\$0.30
					2010	\$0.12
					2009	\$0.12
					2002	\$0.07
		60-6084-27102	Interest Revenue		2023	\$9.48
					2022	\$7.89
					2021	\$7.87
					2020	\$6.57
					2019	\$0.59
					2018	\$0.17
					2017	\$0.09
					2016	\$0.06
					2015	\$0.06
					2013	\$0.05
					2012	\$0.22
					2010	\$0.10
					2009	\$0.11
		60-6084-27103	Refund Interest Revenue		2024	(\$7.65)
				Fund	l Total:	\$7,350.10
				District	t Total:	\$7,350.10
				Totals by Year:	2024	(\$7.65)
					2023	\$7,245.80
					2022	\$69.95
					2021	\$31.30
					2020	\$5.27
					2019	\$2.84
					2018	\$0.69
					2017	\$0.35
					2016	\$0.21
					2015	\$0.18
					2013	\$0.18 \$0.12
					2012	\$0.52
					2010	\$0.22
					2009	\$0.23
					2002	\$0.07



District	Fund	Account	Description	Year	Period Revenue
FERN R	IDGE LIE	BRARY DISTRICT			
	69-692	FERN RIDGE LIBRARY DISTRICT			
		69-6925-27101	Revenue	2023	\$16,543.06
				2022	\$140.17
				2021	\$51.45
				2020	(\$2.89)
				2019	\$4.90
				2018	\$1.12
				2017	\$0.52
				2016	\$0.27
				2015	\$0.22
				2014	\$0.03
				2013	\$0.13
				2012	\$0.57
				2011	\$0.01
				2010	\$0.23
				2009	\$0.23
				2008	\$0.01
				2002	\$0.09
		69-6925-27102	Interest Revenue	2023	\$21.77
				2022	\$17.90
				2021	\$17.26
				2020	\$14.48
				2019	\$1.31
				2018	\$0.35
				2017	\$0.20
				2016	\$0.11
				2015	\$0.12
				2014	\$0.01
				2013	\$0.07
				2012	\$0.39
				2011	\$0.01
				2010	\$0.19
				2009	\$0.21
				2008	\$0.01
		69-6925-27103	Refund Interest Revenue	2024	(\$17.28)
				Fund Total:	\$16,797.23



District Fund Period Revenue Account Description Year \$16,797.23 **District Total:** 2024 (\$17.28) Totals by Year: 2023 \$16,564.83 2022 \$158.07 2021 \$68.71 2020 \$11.59 2019 \$6.21 2018 \$1.47 2017 \$0.72 2016 \$0.38 2015 \$0.34 2014 \$0.04 2013 \$0.20 2012 \$0.96 2011 \$0.02 2010 \$0.42

2009

2008

2002

\$0.44

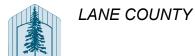
\$0.02



District	Fund	Account	Description		Year	Period Revenue
LANE LI	BRARY [DISTRICT				
	69-6950	LANE LIBRARY DISTRICT				
		69-6950-27101	Revenue		2023	\$9,957.28
					2022	\$85.02
					2021	\$31.38
					2020	(\$1.76)
					2019	\$3.04
					2018	\$0.70
					2017	\$0.32
					2016	\$0.19
					2015 2014	\$0.16 \$0.01
					2014	\$0.10
					2013	\$0.44
					2012	\$0.17
					2009	\$0.16
					2008	\$0.01
		69-6950-27102	Interest Revenue		2023	\$13.11
					2022	\$10.83
					2021	\$10.53
					2020	\$8.95
					2019	\$0.82
					2018	\$0.22
					2017	\$0.12
					2016	\$0.09
					2015	\$0.08
					2013	\$0.06
					2012	\$0.29
					2010	\$0.14
		60 6050 27402	Defined Interest Devenue		2009	\$0.14
		69-6950-27103	Refund Interest Revenue		2024	(\$10.48)
				Fund	Total:	\$10,112.12
				District	Total:	\$10,112.12
				Totals by Year:	2024	(\$10.48)
					2023	\$9,970.39
					2022	\$95.85
					2021	\$41.91
					2020	\$7.19
					2019	\$3.86
					2018	\$0.92
					2017	\$0.44
					2016	\$0.28
					2015	\$0.24
					2014	\$0.01
					2013	\$0.16
					2012	\$0.73
					2010	\$0.31
					2009	\$0.30
					2008	\$0.01



District	Fund	Account	Description	Year	Period Revenue
SIUSLA	W PUBLI	C LIBRARY DISTRICT			
	69-697	5 SIUSLAW PUBLIC LIBRARY DIS	TRICT		
		69-6975-27101	Revenue	2023	\$23,163.87
				2022	\$197.88
				2021	\$73.35
				2020	(\$4.08)
				2019	\$7.07
				2018	\$1.61
				2017	\$0.77
				2016	\$0.45
				2015	\$0.39
				2014	\$0.04
				2013	\$0.23
				2012	\$1.02
				2011	\$0.01
				2010	\$0.40
				2009	\$0.41
				2008	\$0.02
				2002	\$0.23
		69-6975-27102	Interest Revenue	2023	\$30.47
				2022	\$25.27
				2021	\$24.59
				2020	\$20.69
				2019	\$1.89
				2018	\$0.51
				2017	\$0.29
				2016	\$0.20
				2015	\$0.20
				2014	\$0.03
				2013	\$0.15
				2012	\$0.73
				2011	\$0.01
				2010	\$0.35
				2009	\$0.36
				2008	\$0.02
		69-6975-27103	Refund Interest Revenue	2024	(\$24.40)
				Fund Total:	\$23,525.03



District Fund Period Revenue Account Description Year \$23,525.03 **District Total:** 2024 (\$24.40) Totals by Year: 2023 \$23,194.34 2022 \$223.15 2021 \$97.94 2020 \$16.61 2019 \$8.96 2018 \$2.12 2017 \$1.06 2016 \$0.65 2015 \$0.59 2014 \$0.07 2013 \$0.38 2012 \$1.75 2011 \$0.02 2010 \$0.75

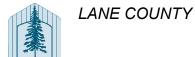
2009

2008

2002

\$0.77

\$0.04



District	Fund	Account	Description	Year	Period Revenue
RIVER F	ROAD PA	RK & RECREATION DISTRI	іст		
	70-7010	RIVER ROAD PARK & F	RECREATION DISTRICT		
		70-7010-27101	Revenue	2023	\$43,672.59
				2022	\$375.52
				2021	\$139.97
				2020	(\$7.93)
				2019	\$13.70
				2018	\$3.18
				2017	\$1.50
				2016	\$0.89
				2015	\$0.75
				2014	\$0.07
				2013	\$0.52
				2012	\$2.21
				2011	\$0.03
				2010	\$0.85
				2009	\$0.87
				2008	\$0.03
				2002	\$0.45
		70-7010-27102	Interest Revenue	2023	\$57.51
				2022	\$47.91
				2021	\$46.93
				2020	\$40.08
				2019	\$3.68
				2018	\$1.01
				2017	\$0.58
				2016	\$0.40
				2015	\$0.40
				2014	\$0.04
				2013	\$0.32
				2012	\$1.56
				2011	\$0.02
				2010	\$0.73
				2009	\$0.76
				2008	\$0.03
		70-7010-27103	Refund Interest Revenue	2024	(\$46.31)
				Fund Total:	\$44,360.85



District Fund Period Revenue Account Description Year \$44,360.85 **District Total:** 2024 (\$46.31) Totals by Year: 2023 \$43,730.10 2022 \$423.43 2021 \$186.90 2020 \$32.15 2019 \$17.38 2018 \$4.19 2017 \$2.08 2016 \$1.29 2015 \$1.15 2014 \$0.11 2013 \$0.84 2012 \$3.77

2011

2010

2009

2008

2002

\$0.05

\$1.58

\$1.63

\$0.06



District	Fund	Account	Description	Year	Period Revenue
WILLAN	IALANE I	PARK & RECREATION DISTRICT			
	70-7020	WILLAMALANE PARK & RECREATION	ON DISTRICT		
		70-7020-27101	Revenue	2023	\$251,754.68
				2022	\$2,175.89
				2021	\$804.59
				2020	(\$45.83)
				2019	\$80.77
				2018	\$18.79
				2017	\$8.93
				2016	\$5.33
				2015	\$4.48
				2014	\$0.46
				2013	\$2.90
				2012	\$10.38
				2011	\$0.12
				2010	\$3.99
				2009	\$4.13
				2008	\$0.15
				2002	\$2.41
		70-7020-27102	Interest Revenue	2023	\$331.45
				2022	\$277.65
				2021	\$269.85
				2020	\$231.45
				2019	\$21.59
				2018	\$6.00
				2017	\$3.46
				2016	\$2.39
				2015	\$2.36
				2014	\$0.27
				2013	\$1.81
				2012	\$7.35
				2011	\$0.10
				2010	\$3.37
				2009	\$3.64
				2008	\$0.16
		70-7020-27103	Refund Interest Revenue	2024	(\$268.28)
				Fund Total:	\$255,726.79



District Fund Period Revenue Account Description Year \$255,726.79 **District Total:** 2024 (\$268.28) Totals by Year: 2023 \$252,086.13 2022 \$2,453.54 2021 \$1,074.44 2020 \$185.62 2019 \$102.36 2018 \$24.79 2017 \$12.39 2016 \$7.72 2015 \$6.84 2014 \$0.73 2013 \$4.71

2012

2011

2010

2009

2008

2002

\$17.73

\$0.22

\$7.36

\$7.77

\$0.31

\$2.41



Run: 3/7/2024 9:18:08 AM

LANE COUNTY

District	Fund	Account	Description		Year	Period Revenue
ALSEA S	SCHOOL	DISTRICT 7J				_
	45-4114	ALSEA SCHOOL DISTRICT 7J				
		45-4114-27101	Revenue		2023	\$288.93
					2022	\$2.36
					2021	\$0.94
					2020	(\$0.04)
					2019	\$0.07
					2018	\$0.01
					2012	\$0.01
		45-4114-27102	Interest Revenue		2023	\$0.61
					2022	\$0.49
					2021	\$0.53
					2020	\$0.32
					2019	\$0.03
					2018	\$0.01
					2012	\$0.01
					2009	\$0.01
		45-4114-27103	Refund Interest Revenue		2024	(\$0.29)
				Fund	d Total:	\$294.00
				Distric	t Total:	\$294.00
				Totals by Year:	2024	(\$0.29)
					2023	\$289.54
					2022	\$2.85
					2021	\$1.47
					2020	\$0.28
					2019	\$0.10
					2018	\$0.02
					2012	\$0.02
					2009	\$0.01
						•



District	Fund	Account	Description	Year	Period Revenue
BETHEL S	sсноо	L DISTRICT 52			
	45-4052	BETHEL SCHOOL DISTRICT 52			
		45-4052-27101	Revenue	2023	\$376,570.92
				2022	\$3,234.16
				2021	\$1,186.07
				2020	(\$67.03)
				2019	\$115.68
				2018	\$26.49
				2017	\$12.32
				2016	\$7.07
				2015	\$7.98
				2014	\$0.80
				2013	\$4.73
				2012	\$20.81
				2011	\$0.25
				2010	\$8.18
				2009	\$9.57
				2008	\$0.34
				2002	\$4.83
		45-4052-27102	Interest Revenue	2023	\$806.63
				2022	\$668.86
				2021	\$644.19
				2020	\$547.81
				2019	\$48.31
				2018	\$13.77
				2017	\$7.74
				2016	\$5.15
				2015	\$6.81
				2014	\$0.74
				2013	\$4.85
				2012	\$23.96
				2011	\$0.31
				2010	\$11.25
				2009	\$13.72
				2008	\$0.54
		45-4052-27103	Refund Interest Revenue	2024	(\$398.74)
				Fund Total:	\$383,549.07
	47-4521				
		47-4521-27101	Revenue	2023	\$128,645.32
				2022	\$1,108.84
				2021	\$422.72
				2020	(\$24.58)
				2019	\$36.13
				2018	\$8.20
				2017	\$3.94
				2016	\$2.29
		47-4521-27102	Interest Revenue	2023	\$275.54
				2022	\$229.34
				2021	\$229.60
				2020	\$200.80
				2019	\$15.08
				2018	\$4.26
				2017	\$2.48





OREGON			11011102-01-2024 10 02-23-2024			
District	Fund	Account	Description		Year	Period Revenue
		47-4521-27102	Interest Revenue		2016	\$1.66
		47-4521-27103	Refund Interest Revenue		2024	(\$136.76)
				Fund	l Total:	\$131,024.86
				Distric	t Total:	\$514,573.93
				Totals by Year:	2024	(\$535.50)
					2023	\$506,298.41
					2022	\$5,241.20
					2021	\$2,482.58
					2020	\$657.00
					2019	\$215.20
					2018	\$52.72
					2017	\$26.48
					2016	\$16.17
					2015	\$14.79
					2014	\$1.54
					2013	\$9.58
					2012	\$44.77
					2011	\$0.56
					2010	\$19.43
					2009	\$23.29
					2008	\$0.88

2002

\$4.83



District	Fund	Account	Description		Year	Period Revenue
BLACHL	Y SCHO	OL DISTRICT 90				_
	45-4090	BLACHLY SCHOOL DISTRICT				
		45-4090-27101	Revenue		2023	\$7,331.68
					2022	\$62.63
					2021	\$22.98
					2020	(\$1.27)
					2019	\$2.20
					2018	\$0.49
					2017	\$0.24
					2016	\$0.14
					2015	\$0.12
					2013	\$0.06
					2012	\$0.30
					2010	\$0.12
					2009	\$0.13
					2002	\$0.06
		45-4090-27102	Interest Revenue		2023	\$15.73
					2022	\$12.94
					2021	\$12.50
					2020	\$10.31
					2019	\$0.93
					2018	\$0.26
					2017	\$0.14
					2016	\$0.10
					2015	\$0.09
					2013	\$0.07
					2012	\$0.35
					2010	\$0.17
					2009	\$0.18
		45-4090-27103	Refund Interest Revenue		2024	(\$7.72)
				Fund	l Total:	\$7,465.93
				District	Total:	\$7,465.93
				Totals by Year:	2024	(\$7.72)
					2023	\$7,347.41
					2022	\$75.57
					2021	\$35.48
					2020	\$9.04
					2019	\$3.13
					2018	\$0.75
					2017	\$0.38
					2016	\$0.24
					2015	\$0.21
					2013	\$0.13
					2012	\$0.65
					2012	\$0.29
					2009	\$0.29
					2002	\$0.06



District	Fund	Account	Description	Year	Period Revenue
CRESW	ELL SCH	OOL DISTRICT 40			
	45-4040	CRESWELL SCHOOL DISTRICT 40			
		45-4040-27101	Revenue	2023	\$111,029.17
				2022	\$949.92
				2021	\$345.81
				2020	(\$19.55)
				2019	\$35.00
				2018	\$8.29
				2017	\$3.92
				2016	\$2.57
				2015	\$2.15
				2014	\$0.23
				2013	\$1.34
				2012	\$5.81
				2011	\$0.07
				2010	\$2.28
				2009	\$2.30
				2008	\$0.08
				2002	\$0.95
		45-4040-27102	Interest Revenue	2023	\$237.83
				2022	\$196.47
				2021	\$187.81
				2020	\$159.93
				2019	\$14.61
				2018	\$4.30
				2017	\$2.46
				2016	\$1.87
				2015	\$1.84
				2014	\$0.20
				2013	\$1.36
				2012	\$6.68
				2011	\$0.09
				2010	\$3.13
				2009	\$3.29
				2008	\$0.14
		45-4040-27103	Refund Interest Revenue	2024	(\$117.12)
				Fund Total:	\$113,075.23



District Fund Period Revenue Account Description Year \$113,075.23 **District Total:** 2024 (\$117.12) Totals by Year: 2023 \$111,267.00 2022 \$1,146.39 2021 \$533.62 2020 \$140.38 2019 \$49.61 2018 \$12.59 2017 \$6.38 2016 \$4.44 2015 \$3.99 2014 \$0.43 2013 \$2.70 2012 \$12.49 2011 \$0.16 2010 \$5.41

2009

2008

2002

\$5.59

\$0.22



District	Fund	Account	Description	Year	Period Revenue			
CROW-	APPLEG	ATE-LORANE SCHOOL DI	STRICT 66					
	45-4066 CROW-APPLEGATE-LORANE SCHOOL DISTRICT 66							
		45-4066-27101	Revenue	2023	\$42,175.97			
				2022	\$362.93			
				2021	\$132.02			
				2020	(\$7.28)			
				2019	\$12.22			
				2018	\$2.79			
				2017	\$1.27			
				2016	\$0.62			
				2015	\$0.52			
				2014	\$0.06			
				2013	\$0.31			
				2012	\$1.33			
				2011	\$0.02			
				2010	\$0.58			
				2009	\$0.62			
				2008	\$0.02			
				2002	\$0.37			
		45-4066-27102	Interest Revenue	2023	\$90.32			
				2022	\$75.09			
				2021	\$71.67			
				2020	\$59.34			
				2019	\$5.11			
				2018	\$1.45			
				2017	\$0.80			
				2016	\$0.47			
				2015	\$0.44			
				2014	\$0.04			
				2013	\$0.32			
				2012	\$1.52			
				2011	\$0.02			
				2010	\$0.81			
				2009	\$0.89			
				2008	\$0.03			
		45-4066-27103	Refund Interest Revenue	2024	(\$44.74)			
				Fund Total:	\$42,947.95			



District Fund Period Revenue Account Description Year \$42,947.95 **District Total:** 2024 (\$44.74) Totals by Year: 2023 \$42,266.29 2022 \$438.02 2021 \$203.69 2020 \$52.06 2019 \$17.33 2018 \$4.24 2017 \$2.07 2016 \$1.09 2015 \$0.96 2014 \$0.10 2013 \$0.63 2012 \$2.85 2011 \$0.04 2010 \$1.39


2009

2008

2002

\$1.51

\$0.05



District	Fund	Account	Description	Year	Period Revenue
EUGENI	E SCHOO	L DISTRICT 4J			
	45-4004	EUGENE SCHOOL DISTRICT 4J			
		45-4004-27101	Revenue	2023	\$2,961,739.96
				2022	\$25,329.07
				2021	\$8,462.20
				2020	(\$513.73)
				2019	\$879.47
				2018	\$185.50
				2017	\$85.73
				2016	\$49.55
				2015	\$41.54
				2014	\$4.08
				2013	\$24.12
				2012	\$97.45
				2011	\$1.23
				2010	\$41.28
				2009	\$45.61
				2008	\$1.59
				2002	\$20.88
		45-4004-27102	Interest Revenue	2023	\$6,344.17
				2022	\$5,238.40
				2021	\$4,595.99
				2020	\$4,198.64
				2019	\$367.31
				2018	\$96.39
				2017	\$53.89
				2016	\$36.11
				2015	\$35.43
				2014	\$3.86
				2013	\$24.64
				2012	\$112.18
				2011	\$1.54
				2010	\$56.76
				2009	\$65.39
				2008	\$2.53
		45-4004-27103	Refund Interest Revenue	2024	(\$3,120.24)
				Fund Total:	\$3,014,608.52



District Fund Account Description Year **Period Revenue District Total:** \$3,014,608.52 2024 (\$3,120.24) Totals by Year: 2023 \$2,968,084.13 2022 \$30,567.47 2021 \$13,058.19 2020 \$3,684.91 2019 \$1,246.78 2018 \$281.89 2017 \$139.62 2016 \$85.66 2015 \$76.97 2014 \$7.94 2013 \$48.76 2012 \$209.63 2011 \$2.77 2010 \$98.04

2009

2008

2002

\$111.00

\$4.12

\$20.88



District	Fund	Account	Description	Year	Period Revenue
FERN R	IDGE SC	HOOL DISTRICT 28J			
	45-4028	FERN RIDGE SCHOOL DISTRICT 28J			
		45-4028-27101	Revenue	2023	\$155,445.17
				2022	\$1,322.37
				2021	\$458.74
				2020	(\$26.20)
				2019	\$46.09
				2018	\$10.51
				2017	\$4.95
				2016	\$2.88
				2015	\$2.44
				2014	\$0.23
				2013	\$1.46
				2012	\$6.27
				2011	\$0.08
				2010	\$2.47
				2009	\$2.49
				2008	\$0.09
				2002	\$1.22
		45-4028-27102	Interest Revenue	2023	\$332.99
				2022	\$273.50
				2021	\$249.16
				2020	\$214.15
				2019	\$19.24
				2018	\$5.46
				2017	\$3.11
				2016	\$2.09
				2015	\$2.07
				2014	\$0.23
				2013	\$1.50
				2012	\$7.21
				2011	\$0.10
				2010	\$3.40
				2009	\$3.57
				2008	\$0.14
		45-4028-27103	Refund Interest Revenue	2024	(\$162.97)
				Fund Total:	\$158,236.21



District Fund Period Revenue Account Description Year \$158,236.21 **District Total:** 2024 (\$162.97) Totals by Year: 2023 \$155,778.16 2022 \$1,595.87 2021 \$707.90 2020 \$187.95 2019 \$65.33 2018 \$15.97 2017 \$8.06 2016 \$4.97 2015 \$4.51 2014 \$0.46 2013 \$2.96 2012 \$13.48 2011 \$0.18 2010 \$5.87

2009

2008

2002

\$6.06

\$0.23

\$1.22



District	Fund	Account	Description	Year	Period Revenue
HARRIS	BURG SO	CHOOL DISTRICT 7			_
	45-4155	HARRISBURG SCHOOL DISTRICT			
		45-4155-27101	Revenue	2023	\$4,096.38
				2022	\$35.59
				2021	\$13.24
				2020	(\$0.71)
				2019	\$1.28
				2018	\$0.38
				2017	\$0.17
				2016	\$0.10
				2015	\$0.08
				2013	\$0.05
				2012	\$0.23
				2010	\$0.09
				2009	\$0.09
				2002	\$0.05
		45-4155-27102	Interest Revenue	2023	\$8.73
				2022	\$7.32
				2021	\$7.21
				2020	\$6.09
				2019	\$0.53
				2018	\$0.19
				2017	\$0.11
				2016	\$0.07
				2015	\$0.07
				2013	\$0.05
				2012	\$0.27
				2010	\$0.13
				2009	\$0.13
		45-4155-27103	Refund Interest Revenue	2024	(\$4.38)
				Fund Total:	\$4,173.54
	47-4111	HARRISBURG SCHOOL DISTRICT			
		47-4111-27101	Revenue	2023	\$1,304.19
				2022	\$11.58
				2021	\$4.50
				2020	(\$0.29)
				2019	\$0.45
		47-4111-27102	Interest Revenue	2023	\$2.81
				2022	\$2.40
				2021	\$2.46
				2020	\$2.09
				2019	\$0.18
		47-4111-27103	Refund Interest Revenue	2024	(\$1.44)
				Fund Total:	\$1,328.93



District Fund Period Revenue Account Description Year \$5,502.47 **District Total:** 2024 (\$5.82) Totals by Year: 2023 \$5,412.11 2022 \$56.89 2021 \$27.41 2020 \$7.18 2019 \$2.44 2018 \$0.57 2017 \$0.28 2016 \$0.17 2015 \$0.15 2013 \$0.10 2012 \$0.50 2010 \$0.22

2009

2002

\$0.22



District	Fund	Account	Description	Year	Period Revenue
JUNCTI	ON CITY	SCHOOL DISTRICT 69			
	45-4069	JUNCTION CITY SCHOOL DISTRICT	69		
		45-4069-27101	Revenue	2023	\$172,452.35
				2022	\$1,381.75
				2021	\$527.47
				2020	(\$29.11)
				2019	\$50.41
				2018	\$11.48
				2017	\$5.39
				2016	\$3.15
				2015	\$1.96
				2014	\$0.20
				2013	\$1.14
				2012	\$4.92
				2011	\$0.06
				2010	\$1.95
				2009	\$2.01
				2008	\$0.07
				2002	\$1.28
		45-4069-27102	Interest Revenue	2023	\$369.38
				2022	\$285.78
				2021	\$286.49
				2020	\$237.89
				2019	\$21.07
				2018	\$5.97
				2017	\$3.39
				2016	\$2.30
				2015	\$1.68
				2014	\$0.17
				2013	\$1.17
				2012	\$5.66
				2011	\$0.07
				2010	\$2.67
				2009	\$2.88
				2008	\$0.11
		45-4069-27103	Refund Interest Revenue	2024	(\$170.48)
				Fund Total:	\$175,472.68



District Fund Period Revenue Account Description Year \$175,472.68 **District Total:** 2024 (\$170.48) Totals by Year: 2023 \$172,821.73 2022 \$1,667.53 2021 \$813.96 2020 \$208.78 2019 \$71.48 2018 \$17.45 2017 \$8.78 2016 \$5.45 2015 \$3.64

2014

2013

2012

2011

2010

2009

2008

2002

\$0.37

\$2.31

\$10.58

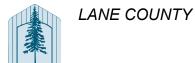
\$0.13

\$4.62

\$4.89

\$0.18

\$1.28



District	Fund	Account	Description	Year	Period Revenue
LANE C	OMMUNI	TY COLLEGE			
	48-4180	LANE COMMUNITY COLLEGE			
		48-4180-27101	Revenue	2023	\$735,870.78
				2022	\$6,272.40
				2021	\$2,325.22
				2020	(\$131.58)
				2019	\$197.29
				2018	\$45.52
				2017	\$21.44
				2016	\$12.47
				2015	\$10.26
				2014	\$1.07
				2013	\$6.45
				2012	\$27.99
				2011	\$0.34
				2010	\$10.94
				2009	\$11.32
				2008	\$0.40
				2002	\$5.75
		48-4180-27102	Interest Revenue	2023	\$1,576.25
				2022	\$1,297.24
				2021	\$1,262.89
				2020	\$1,075.26
				2019	\$82.39
				2018	\$23.65
				2017	\$13.47
				2016	\$9.09
				2015	\$8.73
				2014	\$1.01
				2013	\$6.59
				2012	\$32.20
				2011	\$0.43
				2010	\$15.04
				2009	\$16.23
				2008	\$0.63
		48-4180-27103	Refund Interest Revenue	2024	(\$773.43)
				Fund Total:	\$749,335.73



District Fund Period Revenue Account Description Year \$749,335.73 **District Total:** 2024 (\$773.43) Totals by Year: 2023 \$737,447.03 2022 \$7,569.64 2021 \$3,588.11 2020 \$943.68 2019 \$279.68 2018 \$69.17 2017 \$34.91 2016 \$21.56 2015 \$18.99 2014 \$2.08 \$13.04 2013 2012 \$60.19 2011 \$0.77

2010

2009

2008

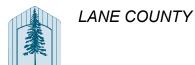
2002

\$25.98

\$27.55

\$1.03

\$5.75



Fund Revenue Distribution For Period

From 02-01-2024 To 02-29-2024

District	Fund	Account	Description	Year	Period Revenue
LANE E	DUCATIO	ON SERVICE DISTRICT			
	05-000	0 LANE EDUCATION SERV	VICE DISTRICT		
		05-0000-27101	Revenue	2023	\$171,427.98
				2022	\$1,461.23
				2021	\$537.82
				2020	(\$30.25)
				2019	\$52.01
				2018	\$11.93
				2017	\$5.61
				2016	\$3.28
				2015	\$2.76
				2014	\$0.27
				2013	\$1.65
				2012	\$7.14
				2011	\$0.09
				2010	\$2.83
				2009	\$2.94
				2008	\$0.11
				2002	\$1.44
		05-0000-27102	Interest Revenue	2023	\$367.20
				2022	\$302.22
				2021	\$292.11
				2020	\$247.06
				2019	\$21.71
				2018	\$6.20
				2017	\$3.53
				2016	\$2.39
				2015	\$2.36
				2014	\$0.27
				2013	\$1.69
				2012	\$8.22
				2011	\$0.11
				2010	\$3.87
				2009	\$4.22
				2008	\$0.16
		05-0000-27103	Refund Interest Revenue	2024	(\$180.17)
				Fund Total:	\$174,571.99



District Fund Period Revenue Account Description Year \$174,571.99 **District Total:** 2024 (\$180.17) Totals by Year: 2023 \$171,795.18 2022 \$1,763.45 2021 \$829.93 2020 \$216.81 2019 \$73.72 2018 \$18.13 \$9.14 2017 2016 \$5.67 2015 \$5.12 2014 \$0.54 2013 \$3.34 2012 \$15.36 2011 \$0.20

2010

2009

2008

2002

\$6.70

\$7.16

\$0.27

\$1.44



District	Fund	Account	Description		Year	Period Revenue
LINCOLI	N COUNT	Y SCHOOL DISTRICT 143				_
	45-4143	LINCOLN COUNTY SCHOOL DISTRIC	ст			
		45-4143-27101	Revenue		2023	\$5,597.64
					2022	\$47.73
					2021	\$17.91
					2020	(\$1.04)
					2019	\$1.69
					2018	\$0.40
					2017	\$0.19
					2016	\$0.11
					2015	\$0.09
					2013	\$0.05
					2012	\$0.24
					2010	\$0.11
					2009	\$0.11
		45 4440 07400			2002	\$0.05
		45-4143-27102	Interest Revenue		2023	\$11.99
					2022	\$9.89
					2021	\$9.73
					2020	\$8.38
					2019	\$0.73
					2018	\$0.21
					2017 2016	\$0.12 \$0.09
					2015	\$0.09 \$0.08
					2013	\$0.06
					2013	\$0.28
					2012	\$0.14
					2009	\$0.14
		45-4143-27103	Refund Interest Revenue		2024	(\$5.89)
				Fund	l Total:	\$5,701.25
	45-4165	LINCOLN COUNTY SCHOOL DISTRIC	CT 165			
		45-4165-27101	Revenue		2002	\$0.01
				Fund	l Total:	\$0.01
				Distric	t Total:	\$5,701.26
				Totals by Year:	2024	(\$5.89)
					2023	\$5,609.63
					2022	\$57.62
					2021	\$27.64
					2020	\$7.34
					2019	\$2.42
					2018	\$0.61
					2017	\$0.31
					2016	\$0.20
					2015	\$0.17
					2013	\$0.11
					2012	\$0.52
					2012	\$0.25
					2009	\$0.23 \$0.27
					2009	\$0.06
				1	2002	ψ0.00



District	Fund	Account	Description		Year	Period Revenue
LINN-BE	NTON-LI	NCOLN ESD				_
	45-4170	LINN-BENTON-LINCOLN ESD				
		45-4170-27101	Revenue		2023	\$682.40
					2022	\$5.80
					2021	\$2.17
					2020	(\$0.11)
					2019	\$0.20
					2018	\$0.04
					2017	\$0.02
					2016	\$0.01
					2015	\$0.01
					2013	\$0.01
					2012	\$0.03
					2010	\$0.01
					2009	\$0.01
					2002	\$0.01
		45-4170-27102	Interest Revenue		2023	\$1.44
					2022	\$1.22
					2021	\$1.17
					2020	\$1.00
					2019	\$0.08
					2018	\$0.02
					2017	\$0.01
					2016	\$0.01
					2015	\$0.01
					2013	\$0.01
					2012	\$0.03
					2010	\$0.01
					2009	\$0.02
		45-4170-27103	Refund Interest Revenue		2024	(\$0.72)
				Fund	l Total:	\$694.92
				District	Total:	\$694.92
				Totals by Year:	2024	(\$0.72)
					2023	\$683.84
					2022	\$7.02
					2021	\$3.34
					2020	\$0.89
					2019	\$0.28
					2018	\$0.06
					2017	\$0.03
					2016	\$0.02
					2015	\$0.02
					2013	\$0.02
					2012	\$0.06
					2010	\$0.02
					2009	\$0.03
					2003	\$0.01
				l	2002	ψυ.υ ι



District	Fund	Account	Description	Year	Period Revenue
LOWEL	L SCHOO	DL DISTRICT 71			
	45-4071	LOWELL SCHOOL DISTRICT 71			
		45-4071-27101	Revenue	2023	\$35,242.09
				2022	\$299.59
				2021	\$110.32
				2020	(\$5.95)
				2019	\$10.24
				2018	\$2.33
				2017	\$0.90
				2016	\$0.50
				2015	\$0.42
				2014	\$0.04
				2013	\$0.24
				2012	\$1.11
				2011	\$0.01
				2010	\$0.43
				2009	\$0.45
				2008	\$0.02
				2002	\$0.25
		45-4071-27102	Interest Revenue	2023	\$75.47
				2022	\$61.99
				2021	\$59.94
				2020	\$48.67
				2019	\$4.28
				2018	\$1.21
				2017	\$0.57
				2016	\$0.37
				2015	\$0.36
				2014	\$0.04
				2013	\$0.25
				2012	\$1.29
				2011	\$0.02
				2010	\$0.58
				2009	\$0.65
				2008	\$0.03
		45-4071-27103	Refund Interest Revenue	2024	(\$36.93)
				Fund Total:	\$35,881.78



District Fund Period Revenue Account Description Year \$35,881.78 **District Total:** 2024 (\$36.93) Totals by Year: 2023 \$35,317.56 2022 \$361.58 2021 \$170.26 2020 \$42.72 2019 \$14.52 2018 \$3.54 2017 \$1.47 2016 \$0.87 2015 \$0.78 2014 \$0.08 2013 \$0.49 2012 \$2.40 2011 \$0.03 2010 \$1.01

2009

2008

2002

\$1.10

\$0.05



District	Fund	Account	Description	Year	Period Revenue
MAPLE	TON SCH	OOL DISTRICT 32			
	45-4032	MAPLETON SCHOOL DISTRICT 32			
		45-4032-27101	Revenue	2023	\$20,108.29
				2022	\$171.26
				2021	\$62.61
				2020	(\$3.50)
				2019	\$6.14
				2018	\$1.39
				2017	\$0.66
				2016	\$0.38
				2015	\$0.25
				2014	\$0.03
				2013	\$0.15
				2012	\$0.68
				2011	\$0.01
				2010	\$0.27
				2009	\$0.29
				2008	\$0.01
				2002	\$0.15
		45-4032-27102	Interest Revenue	2023	\$43.08
				2022	\$35.42
				2021	\$34.04
				2020	\$28.67
				2019	\$2.57
				2018	\$0.73
				2017	\$0.42
				2016	\$0.29
				2015	\$0.22
				2014	\$0.03
				2013	\$0.16
				2012	\$0.79
				2011	\$0.01
				2010	\$0.38
				2009	\$0.42
				2008	\$0.02
		45-4032-27103	Refund Interest Revenue	2024	(\$21.11)
				Fund Total:	\$20,475.21



District Fund Period Revenue Account Description Year \$20,475.21 **District Total:** 2024 (\$21.11) Totals by Year: 2023 \$20,151.37 2022 \$206.68 2021 \$96.65 2020 \$25.17 2019 \$8.71 2018 \$2.12 2017 \$1.08 2016 \$0.67 2015 \$0.47 2014 \$0.06 2013 \$0.31 2012 \$1.47 2011 \$0.02 2010 \$0.65

2009

2008

2002

\$0.71

\$0.03



District	Fund	Account	Description	Year	Period Revenue
MARCO	LA SCHO	OOL DISTRICT 79J			
	45-4079	MARCOLA SCHOOL DISTRICT 79J			
		45-4079-27101	Revenue	2023	\$28,950.27
				2022	\$251.54
				2021	\$93.15
				2020	(\$5.25)
				2019	\$9.04
				2018	\$2.07
				2017	\$0.97
				2016	\$0.56
				2015	\$0.47
				2014	\$0.03
				2013	\$0.19
				2012	\$0.84
				2011	\$0.01
				2010	\$0.32
				2009	\$0.33
				2008	\$0.01
				2002	\$0.18
		45-4079-27102	Interest Revenue	2023	\$62.00
				2022	\$52.03
				2021	\$50.60
				2020	\$42.90
				2019	\$3.79
				2018	\$1.07
				2017	\$0.60
				2016	\$0.42
				2015	\$0.41
				2014	\$0.03
				2013	\$0.19
				2012	\$0.97
				2011	\$0.01
				2010	\$0.45
				2009	\$0.47
				2008	\$0.02
		45-4079-27103	Refund Interest Revenue	2024	(\$31.01)
				Fund Total:	\$29,489.68



District Fund Period Revenue Account Description Year \$29,489.68 **District Total:** 2024 (\$31.01) Totals by Year: 2023 \$29,012.27 2022 \$303.57 2021 \$143.75 2020 \$37.65 2019 \$12.83 2018 \$3.14 2017 \$1.57 2016 \$0.98 2015 \$0.88 2014 \$0.06 2013 \$0.38 2012 \$1.81 2011 \$0.02

2010

2009

2008

2002

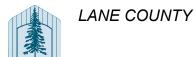
\$0.77

\$0.80

\$0.03



District	Fund	Account	Description	Year	Period Revenue
MCKEN	ZIE SCH	OOL DISTRICT 68			
	45-4068	MCKENZIE SCHOOL DISTRICT 68			
		45-4068-27101	Revenue	2023	\$39,337.24
				2022	\$320.12
				2021	\$114.96
				2020	(\$7.50)
				2019	\$12.88
				2018	\$2.98
				2017	\$1.40
				2016	\$1.19
				2015	\$1.01
				2014	\$0.10
				2013	\$0.62
				2012	\$2.69
				2011	\$0.03
				2010	\$1.02
				2009	\$1.05
				2008	\$0.04
				2002	\$0.56
		45-4068-27102	Interest Revenue	2023	\$84.27
				2022	\$66.23
				2021	\$62.41
				2020	\$61.21
				2019	\$5.38
				2018	\$1.55
				2017	\$0.88
				2016	\$0.86
				2015	\$0.85
				2014	\$0.10
				2013	\$0.62
				2012	\$3.10
				2011	\$0.04
				2010	\$1.42
				2009	\$1.50
				2008	\$0.06
		45-4068-27103	Refund Interest Revenue	2024	(\$39.48)
				Fund Total:	\$40,041.39



District Fund Period Revenue Account Description Year \$40,041.39 **District Total:** 2024 (\$39.48) Totals by Year: 2023 \$39,421.51 2022 \$386.35 2021 \$177.37 2020 \$53.71 2019 \$18.26 2018 \$4.53 2017 \$2.28 2016 \$2.05 2015 \$1.86 2014 \$0.20

2013

2012

2011

2010

2009

2008

2002

\$1.24

\$5.79

\$0.07

\$2.44

\$2.55

\$0.10



District	Fund	Account	Description		Year	Period Revenue
MONRO	E SCHOO	DL DISTRICT 1J				
	45-4102	MONROE SCHOOL DISTRICT 1J				
		45-4102-27101	Revenue		2023	\$1,786.03
					2022	\$15.16
					2021	\$5.56
					2020	(\$0.34)
					2019	\$0.53
					2018	\$0.15
					2017	\$0.04
					2016	\$0.04
					2015	\$0.02
					2013	\$0.01
					2012	\$0.06
					2010	\$0.02
					2009	\$0.03
		45 4400 07400	Interest Devenue		2002	\$0.02
		45-4102-27102	Interest Revenue		2023 2022	\$3.81 \$3.14
					2022	\$3.14 \$3.06
					2021	\$3.06 \$2.55
					2020	\$2.55 \$0.23
					2018	\$0.23
					2017	\$0.03
					2016	\$0.01
					2015	\$0.02
					2013	\$0.01
					2012	\$0.07
					2010	\$0.04
					2009	\$0.04
		45-4102-27103	Refund Interest Revenue		2024	(\$1.87)
				Fund	Total:	\$1,818.56
				District	Total:	\$1,818.56
				Totals by Year:	2024	(\$1.87)
				•	2023	\$1,789.84
					2022	\$18.30
					2021	\$8.62
					2020	\$2.21
					2019	\$0.76
					2018	\$0.24
					2017	\$0.07
					2016	\$0.05
					2015	\$0.04
					2013	\$0.02
					2012	\$0.13
					2010	\$0.06
					2009	\$0.07
					2003	\$0.07
					2002	ψ0.02



District	Fund	Account	Description	Year	Period Revenue
OAKRID	GE SCH	OOL DISTRICT 76			
	45-4076	OAKRIDGE SCHOOL DISTRICT 76			
		45-4076-27101	Revenue	2023	\$36,307.45
				2022	\$321.73
				2021	\$116.57
				2020	(\$6.60)
				2019	\$11.36
				2018	\$2.54
				2017	\$1.21
				2016	\$0.73
				2015	\$0.60
				2014	\$0.06
				2013	\$0.36
				2012	\$1.59
				2011	\$0.02
				2010	\$0.57
				2009	\$0.70
				2008	\$0.02
				2002	\$0.36
		45-4076-27102	Interest Revenue	2023	\$77.78
				2022	\$66.53
				2021	\$63.31
				2020	\$53.73
				2019	\$4.76
				2018	\$1.31
				2017	\$0.76
				2016	\$0.53
				2015	\$0.50
				2014	\$0.06
				2013	\$0.37
				2012	\$1.83
				2011	\$0.02
				2010	\$0.79
				2009	\$1.01
				2008	\$0.04
		45-4076-27103	Refund Interest Revenue	2024	(\$39.66)
				Fund Total:	\$36,992.94



District Fund Period Revenue Account Description Year \$36,992.94 **District Total:** 2024 (\$39.66) Totals by Year: 2023 \$36,385.23 2022 \$388.26 2021 \$179.88 2020 \$47.13 2019 \$16.12 2018 \$3.85 2017 \$1.97 2016 \$1.26 2015 \$1.10 2014 \$0.12 2013 \$0.73 2012 \$3.42 2011 \$0.04

2010

2009

2008

2002

\$1.36

\$1.71

\$0.06



District	Fund	Account	Description	Year	Period Revenue
PLEASA	NT HILL	SCHOOL DISTRICT 1			
	45-400°	1 PLEASANT HILL SCHOOL DISTRICT	Г1		
		45-4001-27101	Revenue	2023	\$97,890.04
				2022	\$883.06
				2021	\$322.72
				2020	(\$17.76)
				2019	\$29.51
				2018	\$7.13
				2017	\$3.30
				2016	\$1.91
				2015	\$1.59
				2014	\$0.16
				2013	\$0.91
				2012	\$3.94
				2011	\$0.05
				2010	\$1.63
				2009	\$1.77
				2008	\$0.06
				2002	\$0.85
		45-4001-27102	Interest Revenue	2023	\$209.71
				2022	\$182.60
				2021	\$175.30
				2020	\$145.03
				2019	\$12.33
				2018	\$3.71
				2017	\$2.08
				2016	\$1.40
				2015	\$1.36
				2014	\$0.14
				2013	\$0.94
				2012	\$4.53
				2011	\$0.06
				2010	\$2.25
				2009	\$2.54
				2008	\$0.10
		45-4001-27103	Refund Interest Revenue	2024	(\$108.84)
				Fund Total:	\$99,766.11



District Fund Period Revenue Account Description Year \$99,766.11 **District Total:** 2024 (\$108.84) Totals by Year: 2023 \$98,099.75 2022 \$1,065.66 2021 \$498.02 2020 \$127.27 2019 \$41.84 2018 \$10.84 2017 \$5.38 2016 \$3.31 2015 \$2.95 2014 \$0.30 2013 \$1.85 2012 \$8.47 2011 \$0.11

2010

2009

2008

2002

\$3.88

\$4.31

\$0.16



District	Fund	Account	Description	Year	Period Revenue
SIUSLA	w scho	OL DISTRICT 97J			
	45-4097	7 SIUSLAW SCHOOL DISTRICT 97J			
		45-4097-27101	Revenue	2023	\$202,431.98
				2022	\$1,727.21
				2021	\$638.90
				2020	(\$35.55)
				2019	\$61.22
				2018	\$16.60
				2017	\$7.91
				2016	\$4.62
				2015	\$3.89
				2014	\$0.39
				2013	\$2.38
				2012	\$10.37
				2011	\$0.13
				2010	\$4.37
				2009	\$4.46
				2008	\$0.14
				2002	\$1.96
		45-4097-27102	Interest Revenue	2023	\$433.61
				2022	\$357.21
				2021	\$347.01
				2020	\$290.60
				2019	\$25.56
				2018	\$8.63
				2017	\$4.97
				2016	\$3.38
				2015	\$3.31
				2014	\$0.37
				2013	\$2.43
				2012	\$11.93
				2011	\$0.16
				2010	\$6.02
				2009	\$6.39
				2008	\$0.22
		45-4097-27103	Refund Interest Revenue	2024	(\$212.96)
				Fund Total:	\$206,169.82



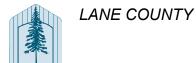
 District
 Fund
 Account
 Description
 Year
 Period Revenue

 District Total:
 \$206,169.82

 Totals by Year:
 2024
 (\$212.96)

 2023
 \$202,865.59

Totals by Year:	2024	(\$212.96)
	2023	\$202,865.59
	2022	\$2,084.42
	2021	\$985.91
	2020	\$255.05
	2019	\$86.78
	2018	\$25.23
	2017	\$12.88
	2016	\$8.00
	2015	\$7.20
	2014	\$0.76
	2013	\$4.81
	2012	\$22.30
	2011	\$0.29
	2010	\$10.39
	2009	\$10.85
	2008	\$0.36
	2002	\$1.96



District	Fund	Account	Description	Year	Period Revenue
SOUTH	LANE SO	CHOOL DISTRICT 45J			
	45-404	SOUTH LANE SCHO	OOL DISTRICT 45J		
		45-4045-27101	Revenue	2023	\$234,264.33
				2022	\$1,991.59
				2021	\$733.68
				2020	(\$41.17)
				2019	\$66.86
				2018	\$16.23
				2017	\$7.71
				2016	\$4.71
				2015	\$3.56
				2014	\$0.36
				2013	\$2.23
				2012	\$9.31
				2011	\$0.11
				2010	\$3.84
				2009	\$3.95
				2008	\$0.14
				2002	\$2.01
		45-4045-27102	Interest Revenue	2023	\$501.80
				2022	\$411.93
				2021	\$398.47
				2020	\$336.57
				2019	\$27.92
				2018	\$8.43
				2017	\$4.85
				2016	\$3.44
				2015	\$3.03
				2014	\$0.34
				2013	\$2.26
				2012	\$10.73
				2011	\$0.14
				2010	\$5.28
				2009	\$5.67
				2008	\$0.22
		45-4045-27103	Refund Interest Revenue	2024	(\$245.57)
				Fund Total:	\$238,544.96



District Fund Account Description Year **Period Revenue** \$238,544.96 **District Total:** 2024 (\$245.57) Totals by Year: 2023 \$234,766.13 2022 \$2,403.52 2021 \$1,132.15 2020 \$295.40 2019 \$94.78 2018 \$24.66 2017 \$12.56 2016 \$8.15 2015 \$6.59 2014 \$0.70 2013 \$4.49

2012

2011

2010

2009

2008

2002

\$20.04

\$0.25

\$9.12

\$9.62

\$0.36

\$2.01



District	Fund	Account	Description	Year	Period Revenue
SPRING	FIELD S	CHOOL DISTRICT 19			
	45-4019	SPRINGFIELD SCHOOL DISTRICT 19			
		45-4019-27101	Revenue	2023	\$774,156.80
				2022	\$6,657.23
				2021	\$2,433.05
				2020	(\$138.14)
				2019	\$238.11
				2018	\$54.47
				2017	\$25.99
				2016	\$15.27
				2015	\$12.71
				2014	\$1.24
				2013	\$7.34
				2012	\$32.35
				2011	\$0.39
				2010	\$12.63
				2009	\$12.96
				2008	\$0.46
				2002	\$6.41
		45-4019-27102	Interest Revenue	2023	\$1,658.26
				2022	\$1,376.84
				2021	\$1,321.46
				2020	\$1,128.89
				2019	\$99.45
				2018	\$28.31
				2017	\$16.33
				2016	\$11.13
				2015	\$10.83
				2014	\$1.18
				2013	\$7.51
				2012	\$37.25
				2011	\$0.49
				2010	\$17.36
				2009	\$18.59
				2008	\$0.72
		45-4019-27103	Refund Interest Revenue	2024	(\$820.75)
				Fund Total:	\$788,443.12



District Fund Period Revenue Account Description Year **District Total:** \$788,443.12 2024 (\$820.75) Totals by Year: 2023 \$775,815.06 2022 \$8,034.07 2021 \$3,754.51 2020 \$990.75 2019 \$337.56 2018 \$82.78 2017 \$42.32 2016 \$26.40 2015 \$23.54 2014 \$2.42 2013 \$14.85 2012 \$69.60 2011 \$0.88

2010

2009

2008

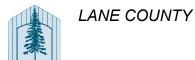
2002

\$29.99

\$31.55

\$1.18

\$6.41



District	Fund	Account	Description		Year	Period Revenue
PORT O	F SIUSLA	w				
	75-0000	PORT OF SIUSLAW				
		75-0000-27101	Revenue		2023	\$7,531.76
					2022	\$64.27
					2021	\$23.76
					2020	(\$1.34)
					2019	\$2.30
					2018	\$0.52
					2017	\$0.26
					2016	\$0.15
					2015	\$0.12
					2013	\$0.07
					2012 2010	\$0.32 \$0.13
					2010	\$0.13 \$0.13
					2009	\$0.06
		75-0000-27102	Interest Revenue		2023	\$9.89
		75-0000-27 102	merest revenue		2022	\$8.21
					2021	\$7.96
					2020	\$6.72
					2019	\$0.59
					2018	\$0.17
					2017	\$0.09
					2016	\$0.06
					2015	\$0.06
					2013	\$0.05
					2012	\$0.23
					2010	\$0.11
					2009	\$0.12
		75-0000-27103	Refund Interest Revenue		2024	(\$7.92)
				Fund	Total:	\$7,648.85
				District	Total:	\$7,648.85
				Totals by Year:	2024	(\$7.92)
					2023	\$7,541.65
					2022	\$72.48
					2021	\$31.72
					2020	\$5.38
					2019	\$2.89
					2018	\$0.69
					2017	\$0.35
					2016	\$0.21
					2015	\$0.18
					2013	\$0.12
					2012	\$0.55
					2010	\$0.24
					2009	\$0.25
					2002	\$0.06



District	Fund	Account	Description	Year	Period Revenue
WESTE	RN LANE	AMBULANCE DISTRICT			
	65-0000	WESTERN LANE AMBULANCE DIST	RICT		
		65-0000-27101	Revenue	2023	\$36,457.52
				2022	\$311.17
				2021	\$115.02
				2020	(\$6.45)
				2019	\$11.09
				2018	\$2.54
				2017	\$1.19
				2016	\$0.71
				2015	\$0.60
				2014	\$0.06
				2013	\$0.37
				2012	\$1.61
				2011	\$0.01
				2010	\$0.46
				2009	\$0.48
				2008	\$0.02
				2002	\$0.12
		65-0000-27102	Interest Revenue	2023	\$47.99
				2022	\$39.72
				2021	\$38.56
				2020	\$32.46
				2019	\$2.95
				2018	\$0.81
				2017	\$0.47
				2016	\$0.32
				2015	\$0.31
				2014	\$0.03
				2013	\$0.23
				2012	\$1.13
				2011	\$0.01
				2010	\$0.39
				2009	\$0.42
				2008	\$0.01
		65-0000-27103	Refund Interest Revenue	2024	(\$38.37)
				Fund Total:	\$37,023.96



District Fund Period Revenue Account Description Year \$37,023.96 **District Total:** 2024 (\$38.37) Totals by Year: 2023 \$36,505.51 2022 \$350.89 2021 \$153.58 2020 \$26.01 2019 \$14.04 2018 \$3.35 2017 \$1.66 2016 \$1.03 2015 \$0.91

2014

2013

2012

2011

2010

2009

2008

2002

\$0.09

\$0.60

\$2.74

\$0.02

\$0.85

\$0.90

\$0.03



Run: 3/7/2024 9:18:08 AM

LANE COUNTY

District	Fund	Account	Description		Year	Period Revenue
DEARBO	ORN ISLA	AND WATER CONTROL DISTRICT				
	68-9010	DEARBORN ISLAND WATER CO	NTROL DISTRICT			
		68-9010-27101	Revenue		2020	(\$0.04)
					2019	\$0.03
					2018	\$0.01
					2012	\$0.01
		68-9010-27102	Interest Revenue		2020	\$0.08
					2012	\$0.01
				Fund	Total:	\$0.10
				District	Total:	\$0.10
				Totals by Year:	2020	\$0.04
					2019	\$0.03
					2018	\$0.01
					2012	\$0.02



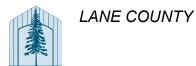
Run: 3/7/2024 9:18:08 AM

LANE COUNTY

District	Fund	Account	Description		Year	Period Revenue
DEXTER	SANITA	RY DISTRICT				
	74-0000	DEXTER SANITARY DISTRICT				
		74-0000-27101	Revenue		2023	\$409.26
					2022	\$2.63
					2021	\$0.92
					2020	(\$0.06)
					2019	\$0.09
					2018	\$0.02
					2012	\$0.01
		74-0000-27102	Interest Revenue		2023	\$0.54
					2022	\$0.34
					2021	\$0.32
					2020	\$0.25
					2019	\$0.03
					2018	\$0.01
					2012	\$0.01
		74-0000-27103	Refund Interest Revenue		2024	(\$0.32)
				Fund	l Total:	\$414.05
				Distric	t Total:	\$414.05
				Totals by Year:	2024	(\$0.32)
					2023	\$409.80
					2022	\$2.97
					2021	\$1.24
					2020	\$0.19
					2019	\$0.12
					2018	\$0.03
					2012	\$0.02



District	Fund	Account	Description		Year	Period Revenue
FERTILE	DISTRI	CT IMPROVEMENT				
	68-683	FERTILE DISTRICT IMPROVEMENT				
		68-6830-27101	Revenue		2021	\$0.09
					2020	(\$0.02)
		68-6830-27102	Interest Revenue		2021	\$0.01
				Fund	d Total:	\$0.08
				Distric	t Total:	\$0.08
				Totals by Year:	2021	\$0.10
					2020	(\$0.02)



District	Fund	Account	Description		Year	Period Revenue
MSPAR		IUNITY RELATIONS PROGRAM				_
	57-0000		FEE			
		57-0000-27101	Revenue		2023	\$955.68
					2022	\$8.39
					2021	\$3.20
					2020	(\$0.21)
					2019	\$0.31
					2018	\$0.07
					2017	\$0.03
					2016	\$0.01
					2015	\$0.02
					2013	\$0.01
					2012	\$0.06
					2010	\$0.02
					2009	\$0.03
		F7 0000 07400	Internal December		2002	\$0.02
		57-0000-27102	Interest Revenue		2023	\$1.25
					2022	\$1.07
					2021 2020	\$1.07 \$0.93
					2019	\$0.09
					2018	\$0.09
					2017	\$0.02
					2016	\$0.01
					2015	\$0.01
					2013	\$0.01
					2012	\$0.04
					2010	\$0.02
					2009	\$0.03
		57-0000-27103	Refund Interest Revenue		2024	(\$1.05)
				Fund	l Total:	\$971.15
				District	t Total:	\$971.15
				Totals by Year:	2024	(\$1.05)
				-	2023	\$956.93
					2022	\$9.46
					2021	\$4.27
					2020	\$0.72
					2019	\$0.40
					2018	\$0.09
					2017	\$0.04
					2016	\$0.02
					2015	\$0.03
					2013	\$0.02
					2012	\$0.10
					2010	\$0.04
					2009	\$0.06
					2002	\$0.02
				I	2002	Ψ0.02




Run: 3/7/2024 9:18:08 AM

District	Fund	Account	Description	Year	Period Revenue
UPPER	WILLAM	ETTE SOIL & WATER			
	68-6885	UPPER WILLAMETTE SOIL & WATER			
		68-6885-27101	Revenue	2023	\$50,148.64
				2022	\$427.67
				2021	\$157.58
		68-6885-27102	Interest Revenue	2023	\$66.01
				2022	\$54.59
				2021	\$52.84
		68-6885-27103	Refund Interest Revenue	2024	(\$52.73)
				Fund Total:	\$50,854.60
				District Total:	\$50,854.60
			Totals	by Year: 2024	(\$52.73)
				2023	\$50,214.65
				2022	\$482.26
				2021	\$210.42



District	Fund	Account	Description	Year	Period Revenue
COBUR	G URBAI	N RENEWAL DISTRICT			
	50-5006	6 COBURG URBAN RENE	WAL AGENCY		
		50-5006-27101	Revenue	2023	\$9,014.65
				2022	\$75.85
				2021	\$25.54
				2020	(\$1.61)
				2019	\$2.76
				2018	\$0.64
				2017	\$0.30
				2016	\$0.16
				2015	\$0.11
				2014	\$0.01
				2013	\$0.06
				2012	\$0.39
				2011	\$0.01
				2010	\$0.17
				2009	\$0.19
				2008	\$0.01
		50-5006-27102	Interest Revenue	2023	\$11.88
				2022	\$9.68
				2021	\$8.57
				2020	\$7.93
				2019	\$0.74
				2018	\$0.20
				2017	\$0.11
				2016	\$0.09
				2015	\$0.05
				2013	\$0.04
				2012	\$0.28
				2010	\$0.14
				2009	\$0.17
		50-5006-27103	Refund Interest Revenue	2024	(\$9.35)
				Fund Total:	\$9,149.77



District Fund Period Revenue Account Description Year \$9,149.77 **District Total:** 2024 (\$9.35) Totals by Year: 2023 \$9,026.53 2022 \$85.53 2021 \$34.11 2020 \$6.32 2019 \$3.50 2018 \$0.84 2017 \$0.41 2016 \$0.25 2015 \$0.16 2014 \$0.01 2013 \$0.10 2012 \$0.67 2011 \$0.01 2010 \$0.31

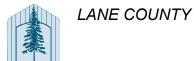
2009

2008

\$0.36



District	Fund	Account	Description	Year	Period Revenue
COTTAC	GE GRO	/E URBAN RENEWAL			
	50-501	1 COTTAGE GROVE URBAN RENEWA	_		
		50-5011-27101	Revenue	2002	\$0.19
				Fund Total:	\$0.19
				District Total:	\$0.19
				Totals by Year: 2002	\$0.19



District Fund Account Description Year **Period Revenue CRESWELL URBAN RENEWAL DISTRICT** 50-5160 CRESWELL URBAN RENEWAL 50-5160-27101 Revenue 2023 \$2,497.89 2022 \$14.23 2021 \$2.16 2020 (\$0.08)50-5160-27102 Interest Revenue 2023 \$3.26 2022 \$1.80 \$0.72 2021 2020 \$0.35 Refund Interest Revenue 2024 50-5160-27103 (\$1.75)**Fund Total:** \$2,518.58 **District Total:** \$2,518.58 2024 Totals by Year: (\$1.75) 2023 \$2,501.15 2022 \$16.03 2021 \$2.88

2020



District	Fund	Account	Description	Year	Period Revenue
EUGENI	E URBAN	RENEWAL DOWNTOWN			
	50-503°	EUGENE URBAN RENEWAL DOWNT	OWN		
		50-5031-27101	Revenue	2023	\$54,152.97
				2022	\$485.74
				2021	\$175.81
				2020	(\$10.09)
				2019	\$17.21
				2018	\$4.19
				2017	\$1.78
				2016	\$1.08
				2015	\$0.89
				2014	\$0.09
				2013	\$0.53
				2012	\$2.29
				2011	\$0.03
				2010	\$0.94
				2009	\$0.95
				2008	\$0.03
				2002	\$0.86
		50-5031-27102	Interest Revenue	2023	\$71.28
				2022	\$61.98
				2021	\$58.96
				2020	\$51.00
				2019	\$4.60
				2018	\$1.33
				2017	\$0.68
				2016	\$0.49
				2015	\$0.46
				2014	\$0.05
				2013	\$0.33
				2012	\$1.62
				2011	\$0.02
				2010	\$0.80
				2009	\$0.84
				2008	\$0.03
		50-5031-27103	Refund Interest Revenue	2024	(\$59.87)
				Fund Total:	\$55,029.90



District Fund Period Revenue Account Description Year \$55,029.90 **District Total:** 2024 (\$59.87) Totals by Year: 2023 \$54,224.25 2022 \$547.72 2021 \$234.77 2020 \$40.91 2019 \$21.81 2018 \$5.52 2017 \$2.46 2016 \$1.57 2015 \$1.35 2014 \$0.14 2013 \$0.86 2012 \$3.91 2011 \$0.05 2010 \$1.74

2009

2008

2002

\$1.79

\$0.06



District	Fund	Account	Description	Year	Period Revenue
EUGENI	E URBAN	RENEWAL RIVERFRONT			
	50-5033	B EUGENE URBAN RENEWAL RIVER	FRONT		
		50-5033-27101	Revenue	2023	\$85,175.41
				2022	\$596.11
				2021	\$209.06
				2020	(\$11.97)
				2019	\$18.70
				2018	\$3.88
				2017	\$1.82
				2016	\$1.01
				2015	\$0.67
				2014	\$0.06
				2013	\$0.34
				2012	\$1.17
				2011	\$0.01
				2010	\$0.42
				2009	\$0.41
				2008	\$0.01
				2002	\$0.17
		50-5033-27102	Interest Revenue	2023	\$112.13
				2022	\$76.07
				2021	\$70.12
				2020	\$60.57
				2019	\$4.99
				2018	\$1.24
				2017	\$0.71
				2016	\$0.45
				2015	\$0.36
				2014	\$0.03
				2013	\$0.22
				2012	\$0.84
				2011	\$0.01
				2010	\$0.36
				2009	\$0.36
				2008	\$0.01
		50-5033-27103	Refund Interest Revenue	2024	(\$73.54)
				Fund Total:	\$86,252.21



District Fund Period Revenue Account Description Year \$86,252.21 **District Total:** 2024 (\$73.54) Totals by Year: 2023 \$85,287.54 2022 \$672.18 2021 \$279.18 2020 \$48.60 2019 \$23.69 2018 \$5.12 2017 \$2.53 2016 \$1.46 2015 \$1.03 2014 \$0.09 2013 \$0.56

2012

2011

2010 2009

2008

2002

\$2.01

\$0.02 \$0.78

\$0.77

\$0.02



District	Fund	Account	Description	Year	Period Revenue
SPRING	FIELD E	CONOMIC DEVELOPMENT AG	SENCY		
	50-5056	SPRINGFIELD DOWNTOW	/N URBAN RENEWAL		
		50-5056-27101	Revenue	2023	\$38,585.64
				2022	\$281.66
				2021	\$58.54
				2020	(\$3.30)
				2019	\$5.43
				2018	\$1.26
				2017	\$0.43
				2016	\$0.19
				2015	\$0.15
				2014	\$0.03
				2013	\$0.07
				2012	\$0.19
				2010	\$0.09
				2009	\$0.12
		50-5056-27102	Interest Revenue	2023	\$50.79
				2022	\$35.96
				2021	\$19.63
				2020	\$16.66
				2019	\$1.45
				2018	\$0.41
				2017	\$0.17
				2016	\$0.09
				2015	\$0.07
				2013	\$0.05
				2012	\$0.13
				2010	\$0.08
				2009	\$0.11
		50-5056-27103	Refund Interest Revenue	2024	(\$34.61)
				Fund Total:	\$39,021.49
	50-5057	7 GLENWOOD URBAN REN	EWAL		
		50-5057-27101	Revenue	2023	\$30,589.47
				2022	\$254.64
				2021	\$80.78
				2020	(\$4.17)
				2019	\$6.95
				2018	\$1.68
				2017	\$0.73
				2016	\$0.45
				2015	\$0.38
				2014	\$0.03
				2013	\$0.20
				2012	\$0.89
				2010	\$0.14
				2009	\$0.16
				2008	\$0.01
		50-5057-27102	Interest Revenue	2023	\$40.24
				2022	\$32.51
				2021	\$27.07
				2020	\$21.07
				2019	\$1.86
				2018	\$0.53



Run: 3/7/2024 9:18:08 AM

LANE COUNTY

District Fund	Account	Description	Year	Period Revenue
	50-5057-27102	Interest Revenue	2017	\$0.28
			2016	\$0.20
			2015	\$0.20
			2014	\$0.03
			2013	\$0.13
			2012	\$0.63
			2010	\$0.12
			2009	\$0.14
	50-5057-27103	Refund Interest Revenue	2024	(\$31.36)
			Fund Total:	\$31,025.99
			District Total:	\$70,047.48
			Totals by Year: 2024	(\$65.97)
			2023	\$69,266.14
			2022	\$604.77
			2021	\$186.02
			2020	\$30.26
			2019	\$15.69
			2018	\$3.88
			2017	\$1.61
			2016	\$0.93
			2015	\$0.80
			2014	\$0.09
			2013	\$0.45
			2012	\$1.84
			2010	\$0.43
			2009	\$0.53
			2008	\$0.01



District	Fund	Account	Description		Year	Period Revenue
URBAN	RENEWA	AL AGENCY OF CITY OF FLORENCE				
	50-5043	FLORENCE URBAN RENEWAL				
		50-5043-27101	Revenue		2023	\$15,447.65
					2022	\$132.40
					2021	\$41.33
					2020	(\$2.19)
					2019	\$3.77
					2018	\$0.85
					2017	\$0.36
					2016	\$0.18
					2015	\$0.14
					2014	\$0.01
					2013	\$0.07
					2012	\$0.30
					2010	\$0.13
		F0 F042 07400	Interest Devenue		2009	\$0.13
		50-5043-27102	Interest Revenue		2023 2022	\$20.34 \$16.89
					2022	\$13.86
					2021	\$13.86 \$11.18
					2019	\$1.02
					2018	\$0.27
					2017	\$0.14
					2016	\$0.09
					2015	\$0.07
					2013	\$0.05
					2012	\$0.22
					2010	\$0.12
					2009	\$0.12
		50-5043-27103	Refund Interest Revenue		2024	(\$16.31)
				Fund	Total:	\$15,673.19
				District	Total:	\$15,673.19
				Totals by Year:	2024	(\$16.31)
				•	2023	\$15,467.99
					2022	\$149.29
					2021	\$55.19
					2020	\$8.99
					2019	\$4.79
					2018	\$1.12
					2017	\$0.50
					2016	\$0.27
					2015	\$0.21
					2014	\$0.01
					2013	\$0.12
					2012	\$0.52
					2010	\$0.25
					2009	\$0.25
					2009	ψυ.Ζ3



LANE COUNTY

District	Fund	Account	Description	Year	Period Revenue
VENETA	URBAN	RENEWAL AGENCY			
	50-5061	I VENETA URBAN RENEWAL AGENCY	•		
		50-5061-27101	Revenue	2023	\$18,928.47
				2022	\$164.46
				2021	\$59.98
				2020	(\$3.13)
				2019	\$5.32
				2018	\$1.19
				2017	\$0.55
				2016	\$0.32
				2015	\$0.29
				2014	\$0.03
				2013	\$0.18
				2012	\$0.82
				2011	\$0.01
				2010	\$0.32
				2009	\$0.35
				2008	\$0.01
				2002	\$0.15
		50-5061-27102	Interest Revenue	2023	\$24.91
				2022	\$21.00
				2021	\$20.12
				2020	\$15.76
				2019	\$1.43
				2018	\$0.38
				2017	\$0.21
				2016	\$0.15
				2015	\$0.15
				2014	\$0.03
				2013	\$0.12
				2012	\$0.58
				2011	\$0.01
				2010	\$0.27
				2009	\$0.31
				2008	\$0.01
		50-5061-27103	Refund Interest Revenue	2024	(\$20.27)
				Fund Total:	\$19,224.49



District Fund Period Revenue Account Description Year \$19,224.49 **District Total:** 2024 (\$20.27) Totals by Year: 2023 \$18,953.38 2022 \$185.46 2021 \$80.10 2020 \$12.63 2019 \$6.75 2018 \$1.57 2017 \$0.76 2016 \$0.47 2015 \$0.44 2014 \$0.06 2013 \$0.30 2012 \$1.40 2011 \$0.02 2010 \$0.59

2009

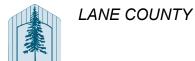
2008

2002

\$0.66

\$0.02

\$0.15



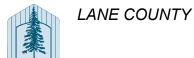
District	Fund	Account	Description	Year	Period Revenue
CRESW	ELL WA	ER CONTROL DISTRICT			
	67-670	CRESWELL WATER CONTROL DIS	TRICT		
		67-6707-27101	Revenue	2023	\$35.66
				2022	\$0.93
				2021	\$0.34
				2020	(\$0.02)
				2019	\$0.03
		67-6707-27102	Interest Revenue	2023	\$0.01
				2022	\$0.11
				2021	\$0.10
				2020	\$0.06
		67-6707-27103	Refund Interest Revenue	2024	(\$0.11)
				Fund Total:	\$37.11
			Di	strict Total:	\$37.11
			Totals by Ye	ear: 2024	(\$0.11)
				2023	\$35.67
				2022	\$1.04
				2021	\$0.44
				2020	\$0.04
				2019	\$0.03



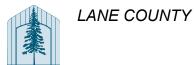
District	Fund	Account	Description		Year	Period Revenue
JUNCTIO	ON CITY	WATER CONTROL-SPECIAL				
	68-6836	JUNCTION CITY WATER CONTROL -	SPECIAL DISTRICT			
		68-6836-27101	Revenue		2023	\$854.87
					2022	\$7.07
					2021	\$2.42
					2020	(\$0.13)
					2019	\$0.25
					2018	\$0.06
					2017	\$0.03
					2016	\$0.01
					2015	\$0.01
					2012	\$0.02
					2010	\$0.01
					2009	\$0.01
					2002	\$0.01
		68-6836-27102	Interest Revenue		2023	\$1.11
					2022	\$0.90
					2021	\$0.81
					2020	\$0.72
					2019	\$0.06
					2018	\$0.02
					2017	\$0.01
					2015	\$0.01
					2012	\$0.01
					2010	\$0.01
					2009	\$0.01
		68-6836-27103	Refund Interest Revenue		2024	(\$0.88)
				Fund	l Total:	\$867.43
				Distric	t Total:	\$867.43
				Totals by Year:	2024	(\$0.88)
					2023	\$855.98
					2022	\$7.97
					2021	\$3.23
					2020	\$0.59
					2019	\$0.31
					2018	\$0.08
					2017	\$0.04
					2017	\$0.01
					2015	\$0.01
					2013	\$0.02
					2010	\$0.02
					2009	\$0.02
					2002	\$0.01



District	Fund	Account	Description		Year	Period Revenue
RIVER R	OAD WA	TER CONTROL SUBDISTRICT 1				_
	68-6845	RIVER ROAD WATER CONTROL SUB	DISTRICT 1			
		68-6845-27101	Revenue		2022	\$2.62
					2021	\$0.97
					2020	(\$0.06)
					2019	\$0.09
					2018	\$0.02
					2017	\$0.01
					2012	\$0.01
					2009	\$0.01
		68-6845-27102	Interest Revenue		2022	\$0.34
					2021	\$0.32
					2020	\$0.27
					2019	\$0.03
					2018	\$0.01
					2012	\$0.01
		68-6845-27103	Refund Interest Revenue		2024	(\$0.32)
				Fund	Total:	\$4.33
				District	Total:	\$4.33
				Totals by Year:	2024	(\$0.32)
					2022	\$2.96
					2021	\$1.29
					2020	\$0.21
					2019	\$0.12
					2018	\$0.03
					2017	\$0.01
					2012	\$0.02
					2009	\$0.01



District	Fund	Account	Description		Year	Period Revenue
BLUE RI	VER WA	TER DISTRICT				
		BLUE RIVER WATER DISTRICT				
		67-6705-27101	Revenue		2023	\$431.93
					2022	\$3.52
					2021	\$1.13
					2020	(\$0.11)
					2019	\$0.16
					2018	\$0.03
					2017	\$0.01
					2016	\$0.01
					2015	\$0.01
					2012	\$0.02
					2010	\$0.01
					2009	\$0.01
		67-6705-27102	Interest Revenue		2023	\$0.56
					2022	\$0.45
					2021	\$0.36
					2020	\$0.46
					2019	\$0.04
					2018	\$0.01
					2012	\$0.01
					2010	\$0.01
					2009	\$0.01
		67-6705-27103	Refund Interest Revenue		2024	(\$0.43)
				Fund	d Total:	\$438.21
				Distric	t Total:	\$438.21
				Totals by Year:	2024	(\$0.43)
					2023	\$432.49
					2022	\$3.97
					2021	\$1.49
					2020	\$0.35
					2019	\$0.20
					2018	\$0.04
					2017	\$0.01
					2016	\$0.01
					2015	\$0.01
					2013	\$0.03
					2012	\$0.03
					2010	\$0.02 \$0.02
					∠009	\$ 0.02



District	Fund	Account	Description		Year	Period Revenue
GLENWO	OOD WA	FER DISTRICT				
	67-6710	GLENWOOD WATER DISTRICT				
		67-6710-27101	Revenue		2023	\$3,578.57
					2022	\$31.81
					2021	\$12.19
					2020	(\$0.73)
					2019	\$1.27
					2018	\$0.31
					2017	\$0.15
					2016	\$0.09
					2015	\$0.07
					2013	\$0.05
					2012	\$0.23
					2010	\$0.09
					2009	\$0.10
					2002	\$0.03
		67-6710-27102	Interest Revenue		2023	\$4.68
					2022	\$4.06
					2021	\$4.09
					2020	\$3.60
					2019	\$0.33
					2018	\$0.10
					2017	\$0.06
					2016	\$0.04
					2015	\$0.04
					2013	\$0.04
					2012	\$0.16
					2010	\$0.08
					2009	\$0.09
		67-6710-27103	Refund Interest Revenue		2024	(\$3.93)
				Fund	Total:	\$3,637.67
				District	Total:	\$3,637.67
				Totals by Year:	2024	(\$3.93)
				-	2023	\$3,583.25
					2022	\$35.87
					2021	\$16.28
					2020	\$2.87
					2019	\$1.60
					2018	\$0.41
					2017	\$0.21
					2016	\$0.13
					2015	\$0.13 \$0.11
					2013	\$0.09
					2012	\$0.39
					2010	\$0.17
					2009	\$0.19
					2002	\$0.03



LANE COUNTY

District	Fund	Account	Description		Year	Period Revenue
HECETA	A WATER	PUD				
	67-671	HECETA WATER PUD				
		67-6715-27101	Revenue		2015	\$0.03
					2013	\$0.02
					2012	\$0.11
					2010	\$0.05
					2009	\$0.05
					2002	\$0.02
		67-6715-27102	Interest Revenue		2015	\$0.02
					2013	\$0.01
					2012	\$0.08
					2010	\$0.04
					2009	\$0.04
				Fund '	Total:	\$0.47
				District 1	Total:	\$0.47
				Totals by Year:	2015	\$0.05
					2013	\$0.03
					2012	\$0.19
					2010	\$0.09
					2009	\$0.09
					2002	\$0.02



District	Fund	Account	Description		Year	Period Revenue
JUNCTIO		WATER CONTROL DISTRICT				
	68-6835		DISTRICT			
		68-6835-27101	Revenue		2023	\$7,020.90
					2022	\$57.57
					2021	\$20.65
					2020	(\$1.17)
					2019	\$2.05
					2018	\$0.45
					2017	\$0.21
					2016	\$0.11
					2015	\$0.09
					2013	\$0.05
					2012	\$0.23
					2010	\$0.11
					2009	\$0.11
					2002	\$0.06
		68-6835-27102	Interest Revenue		2023	\$9.21
					2022	\$7.33
					2021	\$6.96
					2020	\$5.83
					2019	\$0.53
					2018	\$0.15
					2017	\$0.08
					2016	\$0.05
					2015	\$0.05
					2013	\$0.04
					2012	\$0.17
					2010	\$0.08
					2009	\$0.09
		68-6835-27103	Refund Interest Revenue		2024	(\$7.10)
				Fund	Total:	\$7,124.89
				District	Total:	\$7,124.89
				Totals by Year:	2024	(\$7.10)
					2023	\$7,030.11
					2022	\$64.90
					2021	\$27.61
					2020	\$4.66
					2019	\$2.58
					2018	\$0.60
					2017	\$0.29
					2016	\$0.16
					2015	\$0.14
					2013	\$0.09
					2012	\$0.40
					2010	\$0.19
					2009	\$0.20
					2003	\$0.06
				l	2002	ψ0.00



Run: 3/7/2024 9:18:08 AM

LANE COUNTY

District	Fund	Account	Description		Year	Period Revenue
MARCO	LA WATE	R DISTRICT				
	67-6725	MARCOLA WATER DISTRICT				
		67-6725-27101	Revenue		2023	\$293.85
					2022	\$2.49
					2021	\$0.91
					2020	(\$0.06)
					2019	\$0.09
					2018	\$0.02
					2017	\$0.01
					2012	\$0.01
		67-6725-27102	Interest Revenue		2023	\$0.38
					2022	\$0.32
					2021	\$0.29
					2020	\$0.25
					2019	\$0.02
					2018 2012	\$0.01 \$0.01
		67-6725-27103	Refund Interest Revenue		2012	
		07-0723-27103	Refulld litterest Revenue		2024	(\$0.31)
				Fund	d Total:	\$298.29
				Distric	t Total:	\$298.29
				Totals by Year:	2024	(\$0.31)
					2023	\$294.23
					2022	\$2.81
					2021	\$1.20
					2020	\$0.19
					2019	\$0.11
					2018	\$0.03
					2017	\$0.01
					2012	\$0.02
				1		



District	Fund	Account	Description		Year	Period Revenue
MCKEN	ZIE PALIS	SADES WATER SUPPLY CO	RP			
	67-6727	MCKENZIE PALISADES \	WATER SUPPLY CORP			
		67-6727-27101	Revenue		2023	\$137.37
					2022	\$1.18
					2021	\$0.42
					2020	(\$0.02)
					2019	\$0.04
					2018	\$0.01
		67-6727-27102	Interest Revenue		2023	\$0.18
					2022	\$0.15
					2021	\$0.14
					2020	\$0.13
		67-6727-27103	Refund Interest Revenue		2024	(\$0.15)
				Fund	d Total:	\$139.45
				Distric	t Total:	\$139.45
				Totals by Year:	2024	(\$0.15)
					2023	\$137.55
					2022	\$1.33
					2021	\$0.56
					2020	\$0.11
					2019	\$0.04
					2018	\$0.01



LANE COUNTY

District	Fund	Account	Description	Year	Period Revenue
RAINBO	W WATE	R & FIRE DISTRICT			
	67-6735	RAINBOW WATER & FIRE DISTRICT			
		67-6735-27101	Revenue	2023	\$34,228.07
				2022	\$294.06
				2021	\$109.42
				2020	(\$6.17)
				2019	\$10.67
				2018	\$2.41
				2017	\$1.17
				2016	\$0.70
				2015	\$0.60
				2014	\$0.06
				2013	\$0.35
				2012	\$1.55
				2011	\$0.02
				2010	\$0.57
				2009	\$0.59
				2008	\$0.02
				2002	\$0.28
		67-6735-27102	Interest Revenue	2023	\$45.09
				2022	\$37.52
				2021	\$36.70
				2020	\$31.21
				2019	\$2.86
				2018	\$0.77
				2017	\$0.45
				2016	\$0.31
				2015	\$0.31
				2014	\$0.03
				2013	\$0.22
				2012	\$1.09
				2011	\$0.01
				2010	\$0.49
				2009	\$0.52
				2008	\$0.02
		67-6735-27103	Refund Interest Revenue	2024	(\$36.26)
				Fund Total:	\$34,765.71



District Fund Period Revenue Account Description Year \$34,765.71 **District Total:** 2024 (\$36.26) Totals by Year: 2023 \$34,273.16 2022 \$331.58 2021 \$146.12 2020 \$25.04 2019 \$13.53 2018 \$3.18 2017 \$1.62 2016 \$1.01 2015 \$0.91 2014 \$0.09 2013 \$0.57 2012 \$2.64 2011 \$0.03 2010 \$1.06

2009

2008

2002

\$1.11

\$0.04

\$0.28



District	Fund	Account	Description	Year	Period Revenue
RIVER F	ROAD WA	TER DISTRICT			
	67-6740	RIVER ROAD WATER DISTRICT			
		67-6740-27101	Revenue	2023	\$22,783.99
				2022	\$196.01
				2021	\$73.03
				2020	(\$4.13)
				2019	\$7.16
				2018	\$1.65
				2017	\$0.78
				2016	\$0.46
				2015	\$0.40
				2014	\$0.04
				2013	\$0.24
				2012	\$1.04
				2011	\$0.01
				2010	\$0.40
				2009	\$0.41
				2008	\$0.01
				2002	\$0.24
		67-6740-27102	Interest Revenue	2023	\$29.98
				2022	\$25.01
				2021	\$24.51
				2020	\$20.92
				2019	\$1.89
				2018	\$0.52
				2017	\$0.31
				2016	\$0.20
				2015	\$0.21
				2014	\$0.03
				2013	\$0.15
				2012	\$0.74
				2011	\$0.01
				2010	\$0.34
				2009	\$0.36
				2008	\$0.02
		67-6740-27103	Refund Interest Revenue	2024	(\$24.17)
				Fund Total:	\$23,142.77



District Fund Period Revenue Account Description Year \$23,142.77 **District Total:** 2024 (\$24.17) Totals by Year: 2023 \$22,813.97 2022 \$221.02 2021 \$97.54 2020 \$16.79 2019 \$9.05 2018 \$2.17 2017 \$1.09 2016 \$0.66 2015 \$0.61 2014 \$0.07 2013 \$0.39 2012 \$1.78 2011 \$0.02 2010 \$0.74

2009

2008

2002

\$0.77

\$0.03

\$0.24



District	Fund	Account	Description		Year	Period Revenue
SHANGRI LA WATER DISTRICT						
	67-6900	SHANGRI LA WATER DISTRICT				
		67-6900-27101	Revenue		2023	\$1,223.60
					2022	\$10.48
					2021	\$3.89
					2020	(\$0.24)
					2019	\$0.37
					2018	\$0.09
					2017	\$0.04
					2016	\$0.01
					2015	\$0.02
					2013	\$0.01
					2012	\$0.05
					2010	\$0.02
		67-6900-27102	Interest Revenue		2023	\$1.59
					2022	\$1.35
					2021	\$1.30
					2020	\$1.12
					2019	\$0.10
					2018	\$0.03
					2017	\$0.01
					2016	\$0.01
					2015	\$0.01
					2013	\$0.01
					2012	\$0.04
			5.6		2010	\$0.02
		67-6900-27103	Refund Interest Revenue		2024	(\$1.30)
				Fund	d Total:	\$1,242.63
				District Total:		\$1,242.63
				Totals by Year:	2024	(\$1.30)
					2023	\$1,225.19
					2022	\$11.83
					2021	\$5.19
					2020	\$0.88
					2019	\$0.47
					2018	\$0.12
					2017	\$0.05
					2016	\$0.02
					2015	\$0.03
					2013	\$0.02
					2012	\$0.09
					2010	\$0.04
					2010	Ψ0.04



District Fund Account Description Year **Period Revenue** Report Total: \$14,935,203.57 Totals by Year: 2024 \$1,378,130.51 2023 \$13,293,022.72 2022 \$148,303.75 2021 \$74,579.56 2020 \$26,828.34 2019 \$7,421.96 2018 \$1,690.69 2017 \$852.66 2016 \$582.34 2015 \$535.43 2014 \$52.71 2013 \$312.35 2012 \$1,447.94 2011 \$17.61 2010 \$621.57 2009 \$678.43

(End of Report)

2008

2002

\$25.00

\$100.00